FLYER ATLANTICS AND HUDSONS **D.33**

CLASSIC TOY TO AND S GAUGE FOR THE OPERATOR AND COLLECTOR




BLAST OFF! Lionel's Union Pacific rocket booster train set p. 50

Real is the deal spectacular scenery on this o gauge


A Standard gauge layout of destiny p.38

Colorful Marx 8-wheel Alco diesels p.42 The Milwaukee Special breaks new ground p.36





For more information and to order, visit MENARDS.COM/TRAINS



LINEUP. MAY/JUN 2023 VOL. 36 NO. 3

COVER STORY

Cover photo by the author

26 Traveling on the O gauge Bellevue & Schenectady RR Layout builder Don Klose says, "Real has always been my deal!" BY DON KLOSE

COLLECTIBLE CLASSICS

- 18 Lionel's No. 150 Telegraph Pole Set Get to know this overlooked trackside item from the 1940s. BY ROGER CARP
- **33** Early S gauge 4-4-2s are worth more than you think Comparing the values of Flyer Atlantics and Hudsons. BY GEORGE E. HOFFER

36 Breaking new ground: Lionel's Milwaukee Special

This heavyweight passenger outfit from 1973 was a landmark. BY MARK SUEK

38 The layout she was destined to build

Carey Tarkman always knew she was a Standard gauger. BY ROGER CARP

42 Marx eight-wheel lithographed diesels

These colorful O gauge beauties mirrored real railroading. BY ROBERT WENDT

46 Lionel's submarine cars rise to the surface

Naval vessels influenced the postwar line. BY JOSEPH LECHNER & CHRIS PALMER

IN EVERY ISSUE

- 4 Editor's desk
- 6 Letters
- 8 Modern era notes
- 10 Photo album
- 14 News & products Atlas O offerings, the newest from MTH
- 20 Questions & answers
- 22 S gauge now & then
- 24 Views from the underground
- 44 Weekend workshop Build an inexpensive lift span
- 50 Reviews Lionel rocket train, hobo boxcar
- 57 Ad index
- 58 Tips & techniques Add inexpensive camps to your layout

TRAINS.COM

SUBSCRIBERS HAVE ACCESS TO MORE THAN 100 PLANS FROM OUR TRACK PLAN DATABASE. TRAINS.COM/CTT/HOW-TO/

CLASSIC TOY TRAINS (ISSN 0895-0997, USPS No. 005-466) is published bi-monthly (January/February, March/April, May/June, July/August, September/October, November/ December) by Kalmbach Media Co., 21027 Crossroads Circle, P.O. Box 1612, Waukesha, WI 53187. Periodicals Postage is paid at Waukesha, WI and additional offices. Postmaster: Send address changes to CLASSIC TOY TRAINS, PO Box 8520, Big Sandy, TX 75755. Canada Post Publication Mail Agreement #40010760. WITH HAL MILLER

Not always logical

The hobby doesn't have to be as long as we're having fun

THERE HAVE BEEN A FEW

TIMES since I've been in hobbies that I've been gobsmacked by something I'd never considered.

The first was taking as an article of faith that if you were a model railroader of any sort you also had to be interested in prototype trains. I suspect the utter surprise registered on my face the first time someone told me they knew nothing about real railroads. Further, they had no desire to learn.

The lesson: Model trains are capable of existing as entities unto themselves.

The other thing that blew my mind was you could be into toy or scale trains and not want to have a layout.

Wait, what?

I recall a friend proudly opening up a closet filled top to bottom with his O gauge collection of locomotives, cars, and accessories. There were boxes of postwar, there was Lionel, there was Marx, there was modern.

He had a similar closet in a spare bedroom, although that one was only half full.

I thought to myself, "All this stuff is going to make a great layout." It was just he and his wife in the house; the kids were long since gone. Space wasn't an issue.

Nope. My friend had no desire to build a layout. Once in a while he'd set up some



Here are a couple of O gauge beauties certain to make the list; what are your choices?

track and run trains then he'd pack it all back in the boxes and put it away.

There are so many ways to enjoy the hobby. I hope you are finding your fun no matter how you "practice."

The people's choice

If you haven't heard already, the title for our next special-interest publication is *Great Toy Train Locomotives*. In it, we'll detail the top O, S, and Standard gauge locomotives of all time.

A lot of the decision-making for constructing the list falls on the CTT staff, but we'd like you to have a pick, too.

If you'd like to participate, send us a list of no more than five toy train locomotives

you think should be in included. Here are the parameters:

Locomotives must be from the previously mentioned scales;

They must be regular-production models and not "made to order";

They must be models and not road names. All we need is Lionel postwar F3, not Santa Fe F3 or New York Central F3.

Email your list with "Locomotives" in the subject to editor@classictoytrains.com.

throld Rafe

Hal Miller, Editor

YOUR MAGAZINE TEAM



Editor Hal Miller hmiller@ Kalmbach.com



rcarp@ ClassicToyTrains.com

Editor

Rene Schweitzer

rschweitzer@

Kalmbach.com



Copy Editor Steven Otte sotte@ Kalmbach.com



Group Technical Editor Cody Grivno cgrivno@ ModelRailroader.com



Contributing Editor Bob Keller editor@ ClassicToyTrains.com

TO SUBMIT AN ARTICLE and

photos, email manuscripts@classictoytrains.com, or send materials to Classic Toy Trains, 21027 Crossroads Circle, P.O. Box 1612, Waukesha, WI 53186. Write the words "Manuscript Enclosed" on the envelope. Before preparing an article, contact us to determine interest. Article/photo guidelines are available at trains.com/ctt/

magazine/contributor-guidelines/.

Classic Toy Trains assumes letters, new product information, and other unsolicited materials are contributed gratis. We assume no responsibility for the safe return of unsolicited material.



OUR MISSION

Classic Toy Trains is the indispensable source for toy train hobbyists. Our mission is to enhance our readers' enjoyment of the toy train hobby by publishing useful information and engaging insights about layouts, howto projects, and hobby news and heritage.

Monica Freitag Editorial Assistant Lisa M. Schroeder Assistant Design Director Kellie Jaeger Illustrator Sue Hollinger-Klahn Production Specialist Martha Stanczak Ad Sales Representative

TRAINS.COM

A. David Popp Executive Producer Kent Johnson Producer

KALMBACH MEDIA

Dan Hickey Chief Executive Officer Christine Metcalf Chief Financial Officer Nicole McGuire Chief Marketing Officer Stephen C. George Vice President, Content Brian J. Schmidt Vice President, Operations Sarah A. Horner Vice President, Human Resources

Liz Runyon Circulation Director Angela Cotey Director of Digital Strategy Michael Soliday Director of Design and Production Kathy Steele Retention Manager Kim Redmond Single Copy Specialist

NEED HELP?

For questions about new subscriptions, existing subscriptions, and magazine delivery, or to make an address change or purchase products, contact:

CUSTOMER SALES & SERVICE

Phone: 877-243-4903 Outside the US and Canada: 903-636-1125 Customer Service: customerservice@ClassicToyTrains.info

For the purpose of marketing goods and services to our customers, we may make certain customer information and our customer list available to carefully screened companies that offer products and services that we believe would interest our customers. Please visit our privacy policy at www.kalmbach.com/privacy for more information. If you do not want to have your information transmitted to third party companies that offer products and services to our customers or to database cooperatives, please advise us at Kalmbach Media Data Protection Office, P.O. Box 1612, Waukesha, WI 53187-1612, email us at privacy@ kalmbach.com or call us at 877-243-4903.

EDITORIAL & ADVERTISING

To contact our editorial staff, call us at 262-796-8776, fax us at 262-796-1142, or send an email to editor@ ClassicToyTrains.com. To contact our advertising department, call us at 888-558-1544, or send an email to adsales@ ClassicToyTrains.com.

RETAIL QUESTIONS

Phone: 800-558-1544 Outside U.S. and Canada: 262-796-8776 Ext. 818 Fax: 262-798-6592 Email: tss@kalmbach.com Web site: Retailers.Kalmbach.com Outside the United States and Canada, call us at 262-796-8776.

SUBSCRIPTION RATES

Single copy: \$8.99 (U.S.). Print + digital subscription rate: U.S.: 1 year \$47.95. Canadian: Add \$10.00 postage. Canadian price includes GST, payable in U.S. funds. All other international: Add \$12.00 postage, payable in U.S. funds, drawn on a U.S. bank. (Canadian price includes GST) BN 12271 3209 RT.

© 2023 Kalmbach Media Co. Title registered as trademark. All rights reserved. Printed in U.S.A. Lionel and Gilbert catalog art reprinted with the permission of The Lionel Corporation.





Looking to build a new layout?

Look no further, GarGraves has what you need for your model railroad empire!

We have been manufacturing track, switches, operating and special tracks for 80 years.





HHHHHHHHHHHHHHHHHHHHHHHHHHHH

Visit our website, give us a call or stop in to your local dealer and ask for GarGraves Track Products. www.GarGraves.com

GarGraves Trackage Corp. 8967 Ridge Road North Rose, NY 14516 315-483-6577 email gargraves@gargraves.com





The Serious Buyer

Travels anywhere to buy train collections!

Long time advertiser buying electric trains! Specializing in larger train collections and estates.

I will travel anywhere for larger train collections. In business for over 25 years. I offer professionalism, confidentially, and fairness.

Easy to deal with, very honest! Please contact me personally by phone, fax, letter, or e-mail.

Charles P. Siegel

321.799.4005 387 Imperial Blvd., Suite 2, Cape Canaveral, FL 32920 Fax 321.799.4044

Email: trainman@traincity.com Web site: www.traincity.com Charles Siegel is president and buyer for Train City, Inc.

Go Digital! Read Classic Toy Trains on your favorite device!

Visit https://www.trains.com/ctt/subscription-plans/

FROM OUR READERS

Flyer Royal Blue just couldn't smoke

SOME DETAILS ABOUT the

American Flyer No. 350 Royal Blue engine and tender were left out of "S gauge now & then" in the March-April 2023 issue of *Classic Toy Trains*. They help explain why neither the Blue Comet nor the version of the S gauge 4-6-2 Pacific in the Circus Train (No. 353) came with a smoke unit.

Both locomotives had the reverse unit in the boiler, so a smoke unit would have to be installed in the tender. But the streamlined tender body

was too narrow for that version of the smoke unit, as were the tin tenders used with Atlantics.

In addition, the smokestack in the shell used for the Royal Blue was too far back from the main drive wheels for the standard Smoke-In-Boiler (SIB) unit's smokestack. The front of the shell was "shorter" than that on any other Pacifics, so the front four-wheel truck was also shorter (and used only on this engine).

Gilbert retooled the die-cast metal shell at least twice: first, to

Avoid temptation

Members of the hobby who collect Lionel O gauge trains from the postwar era and run some of the excellent steam engines on their three-rail layouts at home may be tempted to save a few bucks by using smoke fluid, mineral or baby oil, or even WD-40 instead of original Lionel smoke pellets in locomotives that were designed for pellets. Four words of advice: Do Not Do It! – Joseph Kubacka, North Huntingdon, Pa.

Crawling past 70

I enjoyed Lou Palumbo's "Views from the underground"

Also loves accessories

I have just read the article, "An O gauge layout for any era," in the March/April 2023 issue of *Classic Toy Trains*. I must say that author Sean Morgan's method and thinking are close to my own. I also enjoy the many accessories made during the postwar and modern eras of Lionel production. Searching for new animated accessories and finding a place for them on my own layout are among the most enjoyable parts of building a home layout. – *Dan Padova*, *Fort Washington, Pa*. There was much to admire about the American Flyer No. 350 Royal Blue engine. Unfortunately its design made it impossible to add a smoke mechanism.

add cast-on handrails; second, to eliminate the cast-in Baltimore & Ohio herald on the pilot to allow other variations, such as the Circus Train engine, to be made. When the shell was retooled for plastic injection, the reverse-lever slot was filled in and the reverse unit was placed in the tender. In addition, the skyline casing was extended into the nose area, allowing the smokestack hole to line up with the SIB unit. Thus, the Silver Bullet versions of the 4-6-2 Pacific (Nos. 354 and 356) could be equipped with smoke and "choo-choo" sound. – *David Dewey, Oroville, Calif.*

in the March/April 2023 issue about trying to get under your layout once you have passed the age of 70. I'm a year older than that and feel (and share) your pain! Here are two humble tips from a guy who has done a lot of work updating an old O-27 layout in recent years.

First, get yourself one of those crawlers that auto mechanics use to work underneath cars. I have two – a flat one and a stool – and both roll very nicely.

Second, pick up some of the new buildings and accessories from Menards and Woodland Scenics made with easy plug-in systems. No need for lockons or more transformer power. Good luck! – *Phil Angelo, Kankakee, Ill.*

More ideas for crawling

I read "Seventy is not so good" by Lou Palumbo, in which he wrote about not being able to crawl under or on top of the layout anymore. I recently hit 72 and have no problem working under my railroad. I converted a small stool by adding casters on all four legs. I can roll it around under the table to do wiring.

I have a Lionel No. 726RR 2-8-4 Berkshire steam engine from the early 1950s that used to slow down on the far side of my layout. I soldered heavy feeder wires to the spots where it was losing power (it's also about 70 years old), and that cured the problem. I say, you're only as young as you feel! – *Kim Powell, Ovid, Mich.*

ect to Change & Valid for Mail Order only

N DOUL		II
3-18050	Statue of Liberty (lighted) LionScale Continental Grain 3B Hopper LionScale Tenneco ACF 3B Cov. Hopper	44.95 34.95
3-18070 16718 L	LionScale Tenneco ACF 3B Cov. Hopper SIMC Missile Launching Car	34.95 40.00
16718 L 16738 P 16742 T	epe LePew Animated Boxcar	30.00
16767 N	IYC Ice Docks Ice Car	35.00
16791 N 16933 L 16953 N	ionel Lines Flatcar w/Autos	30.00 25.00
16953 N 16968 D	YC Flatcar w/RedWing Shoe Trailer	25.00
17522 S	t 'O' Flatcar w/Plymouth Prowler Car	35.00
19423 C 19441 L	obster Vat Car	25.00 30.00
19447 N 19878 F	lama's Baked Beans Vat Car WC #3665 Helium Unloading Car	25.00 30.00
25931 A 26214 U	ndrew Johnson Presidential Boxcar	39.95
26727 S	an Francisco City Lights Boxcar	30.00
26736 L 29294 H	ionel Birthday (2000) Lighted Boxcar Iellgate Bridge Boxcar	25.00 20.00
29460 L	ionel (Archive) Piggyback Flatcar	35.00
29612 L 29626 C	ASE Closed Mint Car	30.00
29791 V 29793 V	Vizard of Oz 75th Anniversary Boxcar	24.95 29.95
29960 F 29998 N	lock Island RR Art Boxcar	25.00 30.00
36208 H	appy Father's Day Boxcar	30.00
37112 H 37816 F	lelicopter 2-pack	9.95 249.95
39395 N 39484 C	lational Guard Flatcar w/Cov. Load	19.95 29.95
81206	reat Northern Flat w/Covered Load	29.95
82075 N 83246 S	VC Waffle-Sided Boxcar hell Gas Billboard Art Boxcar ngela Trotta Thomas Aquarium Car ucking Feed & Tack Building lesert Storm War Boxcar	39.95
84376 A 84599 B	ngela Trotta Thomas Aquarium Car ucking Feed & Tack Building	54.95 44.95
84669 D	esert Storm War Boxcar	49.95
84670 K 84766 C	orean War Boxcar onstruction Gondola w/Signs udweiser Reefer	39.95
85248 E 85317 S	udweiser Reefer pirit of Union Pacific Boxcar	49.95 44.95
2027023 2027024	Disconnet NYC Diner Car	29.95
2027024	Disconnet NYC Baggage Car	29.95
2027041 2027061	udweiser Reefer pirit of Union Pacific Boxcar Disconnet NYC Diner Car Disconnet NYC Slepper Car Disconnet NYC Baggage Car Disconnet Riv Grande Baggage Car Disconnet Southern Pacific Baggage Car Disconnet Southern Pacific Diner Car Disconnet Southern Pacific Sleeper Car Angela Thomas Lionel 120th Ann. Boxcar Shark Ein Animated Boxcar	29.95 29.95
2027063 2027064	Disconnet Southern Pacific Diner Car	29.95
2028480	Angela Thomas Lionel 120th Ann. Boxcar	44.95
2143072	Fruit Growers St 'O' Reefer Car	69.95 29.95
2243122 2243132	Shark Fin Animated Boxcar Fruit Growers St 'O' Reefer Car Rock Island Modern 50' Boxcar Railbox Modern 50' Boxcar LIONEL 'SCALE-SIZE' CARS	34.95 34.95
	LIONEL 'SCALE-SIZE' CARS	
83347 A	tlantic Coast Line Double Sheath Boxcar	35.00
84128 T	tiantic Coast Line Double Sneath Boxcar	35.00 44.95
84128 T 84478 o	LDX Demonstrator PS-2 CD Hopper Car r 79 Wabash PS-4 f/c w/40' Trailer ea	35.00 44.95 69.95
84128 T 84478 o	LDX Demonstrator PS-2 CD Hopper Car r 79 Wabash PS-4 f/c w/40' Trailer ea	35.00 44.95 69.95
84128 T 84478 o	LDX Demonstrator PS-2 CD Hopper Car r 79 Wabash PS-4 f/c w/40' Trailer ea	35.00 44.95 69.95
84128 T 84478 o	LDX Demonstrator PS-2 CD Hopper Car r 79 Wabash PS-4 f/c w/40' Trailer ea	35.00 44.95 69.95
84128 T 84478 o	LDX Demonstrator PS-2 CD Hopper Car r 79 Wabash PS-4 f/c w/40' Trailer ea	35.00 44.95 69.95
84128 T 84478 o	LDX Demonstrator PS-2 CD Hopper Car r 79 Wabash PS-4 f/c w/40' Trailer ea	35.00 44.95 69.95
84128 T 84478 o 84802 C 84835 A 84836 A 84838 A 84838 A 84918 or 1926141 1926142 1926161 1926162 1926163	Itanic Coast Line Uoble Sheam Boxcar. LDX Demonstrator PS-2 O Hopper Car. 7 9 Wabash PS-4 fic wi40 'Trailer ea libson Wine 8000 Callon Tank Car. TW 66 Mill Gondola #400675 0K 66 Mill Gondola #35005 0K 66 Mill Gondola #35007 0K 66 Mill Gondola #35007 0K 66 Mill Gondola #35055 19 David Ind. Cylindrical Hopper ea. Santa Fe Bunk Car #196752. Santa Fe Bunk Car #196754. Rio Grande Bunk Car #x2380 Rio Grande Bunk Car #x2387.	35.00 44.95 69.95 49.95 41.95 41.95 41.95 41.95 49.95 59.95 59.95 59.95 59.95 59.95 59.95
84128 T 84478 o 84802 G 84835 A 84836 A 84838 A 84838 A 84918 or 1926141 1926142 1926161 1926162 1926163 1926171 1926172	tanic Coast Line Jouble Sneam Boxcar. LDX Demonstrator PS-2 (D Hopper Car. 7 9 Wabash PS-4 fic w/40 'Trailer ea. tibson Wine 8000 Callon Tank Car. TW 66 Mill Gondola #400667 5000 66 Mill Gondola #35005 CM 66 Mill Gondola #35055 19 David Ind. Cylindrical Hopper ea. Santa Fe Bunk Car #196752. Santa Fe Bunk Car #196754. Rio Grande Bunk Car #12384. Rio Grande Bunk Car #2384. Rio Grande Bunk Car #306115. Union Pacific Bunk Car #306118.	35.00 44.95 69.95 49.95 41.95 41.95 41.95 41.95 59.95 59.95 59.95 59.95 59.95 59.95 59.95 59.95
84128 T 84478 o 84802 G 84835 A 84836 A 84838 A 84918 or 1926141 1926142 1926161 1926162 1926163 1926172 1926172 1926183	Itanic Coast Line Uodule Sneam Boxcar. LDX Demonstrator PS-2 (D Hopper Car. 7 9 Wabash PS-4 fic wi40' Trailer ea. itson Wine 8000 Gallon Tank Car. TW 66' Mill Gondola #400675 CM 66' Mill Gondola #400675 CM 66' Mill Gondola #35055 19 David Ind. Cylindrical Hopper ea Santa Fe Bunk Car #196752. Santa Fe Bunk Car #196752. Santa Fe Bunk Car #196752. Santa Fe Bunk Car #196752. Rio Grande Bunk Car #x2384. Rio Grande Bunk Car #x2387. Union Pacific Bunk Car #906115. Union Pacific Bunk Car #906118. MoW Bunk Car #99837.	33.00 44.95 69.95 49.95 41.95 41.95 41.95 41.95 59.95 59.95 59.95 59.95 59.95 59.95 59.95 59.95 59.95
84128 T 84478 o 84802 C 84805 A 84835 A 84836 A 84838 A 84838 A 84838 A 84918 or 1926141 1926161 1926161 1926162 1926163 1926172 1926183 1926492	Itanic Coast Line Uodule Sneam Boxcar. LDX Demonstrator PS-2 (D Hopper Car. 7 9 Wabash PS-4 fic wi40' Trailer ea. itson Wine 8000 Gallon Tank Car. TW 66' Mill Gondola #400675 CM 66' Mill Gondola #400675 CM 66' Mill Gondola #35055 19 David Ind. Cylindrical Hopper ea Santa Fe Bunk Car #196752. Santa Fe Bunk Car #196752. Santa Fe Bunk Car #196752. Santa Fe Bunk Car #196752. Rio Grande Bunk Car #x2384. Rio Grande Bunk Car #x2387. Union Pacific Bunk Car #906115. Union Pacific Bunk Car #906118. MoW Bunk Car #99837.	33.00 44.95 69.95 49.95 41.95 41.95 41.95 41.95 59.95 59.95 59.95 59.95 59.95 59.95 59.95 59.95 59.95
84128 T 84478 o 84802 C 84835 A 84836 A 84836 A 84838 A 84938 A 84938 A 1926141 1926162 1926162 1926163 1926172 1926163 1926173 1926501 1926501 1926501	Itanic Coast Line Uobile Sneam Boxcar. LDX Demonstrator PS-2 (D Hopper Car. 7 9 Wabash PS-4 fic wi40 'Trailer ea libson Wine 8000 Gallon Tank Car. TW 66 Mill Gondola #400675 CM 66 Mill Gondola #35005 CM 66 Mill Gondola #35007 CM 66 Mill Gondola #35007 CM 66 Mill Gondola #35007 D Bavid Ind. Cylindrical Hopper ea. Santa Fe Bunk Car #196754. Rio Grande Bunk Car #196754. Rio Grande Bunk Car #196754. Rio Grande Bunk Car #196754. Rio Grande Bunk Car #2380 Rio Grande Bunk Car #2381 Union Pacific Bunk Car #906115. Union Pacific Bunk Car #906118. MOW Bunk Car #99837 U.P. Safety CA-4 Caboose Bartlett Grain PS-2CD Cox Hopper #5510. Carrel BS-2CD Cox Lenger #5510.	35.00 44.95 69.95 41.95 41.95 41.95 41.95 59.95 59.95 59.95 59.95 59.95 59.95 59.95 59.95 59.95 59.95 59.95 59.95 59.95 59.95 59.95 59.95 59.95
84128 T 84478 o 84802 C 84802 C 84835 A 84836 A 84836 A 84918 or 1926141 1926161 1926162 1926163 1926172 1926163 1926172 192662 1926502 1926502 1926503	Itanic Coast Line Uobile Sneam Boxcar. LDX Demonstrator PS-2 (D Hopper Car. 7 9 Wabash PS-4 fic wi40 'Trailer ea libson Wine 8000 Gallon Tank Car. TW 66 Mill Gondola #400675 CM 66 Mill Gondola #35005 CM 66 Mill Gondola #35007 CM 66 Mill Gondola #35007 CM 66 Mill Gondola #35007 D Bavid Ind. Cylindrical Hopper ea. Santa Fe Bunk Car #196754. Rio Grande Bunk Car #196754. Rio Grande Bunk Car #196754. Rio Grande Bunk Car #196754. Rio Grande Bunk Car #2380 Rio Grande Bunk Car #2381 Union Pacific Bunk Car #906115. Union Pacific Bunk Car #906118. MOW Bunk Car #99837 U.P. Safety CA-4 Caboose Bartlett Grain PS-2CD Cox Hopper #5510. Carrel BS-2CD Cox Lenger #5510.	35.00 44.95 69.95 41.95 41.95 41.95 41.95 59.95 59.95 59.95 59.95 59.95 59.95 59.95 59.95 59.95 59.95 59.95 59.95 59.95 59.95 59.95 59.95 59.95
84128 T 84478 o 84802 C 84802 C 84835 A 84836 A 84836 A 84838 A 84838 A 84918 or 1926141 1926142 1926163 1926172 1926163 1926472 1926501 1926502 1926502 1926550 1926550	Itanic Coast Line Uobile Sneam Boxcar. LDX Demonstrator PS-2 (D Hopper Car. 7 9 Wabash PS-4 fic wi40 'Trailer ea libson Wine 8000 Gallon Tank Car. TW 66 Mill Gondola #400675 CM 66 Mill Gondola #35005 CM 66 Mill Gondola #35007 CM 66 Mill Gondola #35007 CM 66 Mill Gondola #35007 D Bavid Ind. Cylindrical Hopper ea. Santa Fe Bunk Car #196754. Rio Grande Bunk Car #196754. Rio Grande Bunk Car #196754. Rio Grande Bunk Car #196754. Rio Grande Bunk Car #2380 Rio Grande Bunk Car #2381 Union Pacific Bunk Car #906115. Union Pacific Bunk Car #906118. MOW Bunk Car #99837 U.P. Safety CA-4 Caboose Bartlett Grain PS-2CD Cox Hopper #5510. Carrel BS-2CD Cox Lenger #5510.	35.00 44.95 69.95 41.95 41.95 41.95 41.95 59.95 59.95 59.95 59.95 59.95 59.95 59.95 59.95 59.95 59.95 59.95 59.95 59.95 59.95 59.95 59.95 59.95
84128 T 84478 o 844802 C 84835 A 84836 A 84836 A 84838 A 84838 A 84838 A 84838 A 84839 A 84939 A 84956 A 845656 A 84566 A 8456	Jahric Coast Line Uobile Sneam Boxcar. LDX Demonstrator PS-2 (D Hopper Car. 7 9 Wabash PS-4 fic wi40 'Trailer ea Jibson Wine 8000 Callon Tank Car. TW 66' Mill Gondola #400664 TW 66' Mill Gondola #35005 CK 66' Mill Gondola #35005 CK 66' Mill Gondola #35055 90 David Ind. Cylindrical Hopper ea. Santa Fe Bunk Car #196754 Rio Grande Bunk Car #2380 Rio Grande Bunk Car #2380 Rio Grande Bunk Car #2380 Rio Grande Bunk Car #2380 Mill Sondola Bunk Car #2381 Union Pacific Bunk Car #906118. MOW Bunk Car #99837 U.P. Safety CA4 Caboose Bartiett Grain PS-2CD Cox Hopper #5510. Conrail PS-2CD Coxel Hopper. Ely Thomas Skeleton Log Car 2pk, #1. Ely Thomas Skeleton Log Car 2pk, MY & PRR Skeleton Log Car 2pk.	33.00 44.95 49.95 49.95 41.95 41.95 41.95 59.95
84128 T 84478 0 84802 C 84835 A 84802 C 84835 A 84836 A 84839 A 84839 A 84839 A 84839 A 84839 A 84839 A 84918 ori 1926141 1926142 1926161 1926163 1926172 1926501 1926501 1926550 1926550 19265570 19265570	Jahric Coast Line Uoble Sneam Boxcar. LDX Demonstrator PS-2 (D Hopper Car. 7 9 Wabash PS-4 fic wi40 'Trailer ea Jibson Wine 8000 Callon Tank Car. TW 66' Mill Gondola #400664 TW 66' Mill Gondola #35005 CK 66' Mill Gondola #35005 CK 66' Mill Gondola #35055 9) David Ind. Cylindrical Hopper ea. Santa Fe Bunk Car #196752. Santa Fe Bunk Car #196754 Rio Grande Bunk Car #2380 Rio Grande Bunk Car #2380 Rio Grande Bunk Car #2380 Rio Grande Bunk Car #32387 Union Pacific Bunk Car #906118. MOW Bunk Car #99837 U.P. Safety CA4 Caboose Bartiett Grain PS-2CD Cox Hopper #5510. Conrail PS-2CD Coxed Hopper. Ely Thomas Skeleton Log Car 2pk, #11. Ely Thomas Skeleton Log Car 2pk, Mill Thomas Skeleton Log Car 2pk, Mill NY & PRR Skeleton Log Car 2pk, NY & PRR Skeleton Log Car 2pk. Cabwy Northeastern Caboose Conrail (PS-2005)	33.00 44.95 69.95 41.95 41.95 41.95 41.95 59.95
84128 T 84478 o 84878 o 84835 A 84836 A 84836 A 84838 A 84938 A 926142 1926163 1926517 1926531 1926550 1926550 1926550 1926550 19265590 1926550 1926550 1926550 1926550 1926550 1926650 1926650 1926650 1926650 1926650 1926650 1926650 1926650 1926650 1926830 1926840	Jahric Coast Line Uoble Sneam Boxcar. LDX Demonstrator PS-2 (D Hopper Car. 7 9 Wabash PS-4 fic wi40 'Trailer ea Jibson Wine 8000 Callon Tank Car. TW 66' Mill Gondola #400664 TW 66' Mill Gondola #35005 CK 66' Mill Gondola #35005 CK 66' Mill Gondola #35055 9) David Ind. Cylindrical Hopper ea. Santa Fe Bunk Car #196752. Santa Fe Bunk Car #196754 Rio Grande Bunk Car #2380 Rio Grande Bunk Car #2380 Rio Grande Bunk Car #2380 Rio Grande Bunk Car #32387 Union Pacific Bunk Car #906118. MOW Bunk Car #99837 U.P. Safety CA4 Caboose Bartiett Grain PS-2CD Cox Hopper #5510. Conrail PS-2CD Coxed Hopper. Ely Thomas Skeleton Log Car 2pk, #11. Ely Thomas Skeleton Log Car 2pk, Mill Thomas Skeleton Log Car 2pk, Mill NY & PRR Skeleton Log Car 2pk, NY & PRR Skeleton Log Car 2pk. Cabwy Northeastern Caboose Conrail (PS-2005)	33.00 44.95 69.95 41.95 41.95 41.95 41.95 59.95
84128 T 84478 o 844802 C 84835 A 84835 A 84838 A 84838 A 84838 A 84838 A 84838 A 84839 A 84839 A 84839 A 84839 A 84839 A 84839 A 84839 A 926141 1926161 1926162 1926162 1926171 1926502 1926502 1926500 192650	Itahit Coast Line Uobile Sheath Boxcar. LDX Demonstrator PS-2 (D Hopper Car. 7 9 Wabash PS-4 fic wi40 'Trailer ea libson Wine 8000 Callon Tank Car. TW 66 Mill Gondola #400665 CM 66 Mill Gondola #35005 CM 66 Mill Gondola #35005 CM 66 Mill Gondola #35005 (D 66 Mill Gondola #35005 (D 66 Mill Gondola #35005 (D 66 Mill Gondola #35005 (D 66 Mill Gondola #35055 (D 19 David Ind. Cylindrical Hopper ea. Santa Fe Bunk Car #196754 Rio Grande Bunk Car #22380 Rio Grande Bunk Car #22380 Rio Grande Bunk Car #2384 Rio Grande Bunk Car #2384 Union Pacific Bunk Car #906115 Union Pacific Bunk Car #906118 MOW Bunk Car #99837 U.P. Safety CA-4 Caboose Bartlett Grain PS-2CD Cov.Hopper #5509. Bartlett Grain PS-2CD Cov.Hopper #5509. Bartlett Grain PS-2CD Cov.Hopper #5509. Ety Thomas Skeleton Log Car 2pk, #1 Ety Thomas Skeleton Log Car 2pk, Unlettered Skeleton Log Car 2pk. Cang Bell Skeleton Log Car 2pk. MY & PRR Skeleton Log Car 2pk. Consail (Rdg Pach) NE Caboose Detroit Satt PS-2CD Covered Hopper Producers Grain PS-2CD Cov. Hopper #5200. Covered Hopper Canadian Pacific 60 Sinde Dor Boxcar. Producers Grain PS-2CD Cov. Hopper	33.00 44.95 69.95 49.95 41.95 41.95 41.95 59.95
84128 T 84478 0 844802 C 84835 A 84835 A 84836 A 84838 A 84838 A 84938 A 1926141 1926142 1926161 1926162 1926162 1926163 19265172 1926502 1926502 1926502 1926500 1926500 1926500 1926500 1926500 1926500 1926500 1926500 1926500 1926500 1926500 1926600 1926830 1926600 1926830 1926840 2026402 2026402 2026421 2026421	tanit Coast Line Uoble Sneam Boxcar. LDX Demonstrator PS-2 (D Hopper Car. 7 9 Wabash PS-4 fic wi40 'Trailer ea tibson Wine 8000 Callon Tank Car. TW 66 Mill Gondola #400665 	33.00 44.95 69.95 41.95 41.95 41.95 59.95 69.95
84128 T 84478 o 84878 o 84835 A 84835 A 84836 A 84836 A 84838 A 84938 A 1926141 1926161 1926162 1926163 1926162 1926163 1926501 1926501 1926501 1926500 1926550 1926550 1926550 1926550 1926550 1926550 1926550 1926520 1926840 1926840 1926840 1926841 2026422 2026421 2026422	tanit Coast Line Uoble Sneam Boxcar. LDX Demonstrator PS-2 (D Hopper Car. 7 9 Wabash PS-4 fic wi40 'Trailer ea tibson Wine 8000 Callon Tank Car. TW 66 Mill Gondola #400665 	33.00 44.95 69.95 41.95 41.95 41.95 59.95 69.95
84128 T 84478 o 844802 C 84835 A 84835 A 84838 A 84838 A 84838 A 84838 A 84838 A 84839 A 84839 A 1926141 1926161 1926162 1926163 1926171 1926502 1926502 1926500 1926600 1926000 1926600 1926600 1926600 1926600 1926600 1926600 1926600 1926600 1926600 1926600 1926600 1926600 1926600 1926600 1926000 1926000 1926000 1926000 1926000 1926000 1926000 19260000 1926000000000000000000000000000000000000	tanit Coast Line Uoble Sneam Boxcar. LDX Demonstrator PS-2 (D Hopper Car. 7 9 Wabash PS-4 fic wi40 'Trailer ea tibson Wine 8000 Callon Tank Car. TW 66 Mill Gondola #400665 	33.00 44.95 69.95 41.95 41.95 41.95 59.95 69.95
84128 T 84478 o 84802 C 84835 A 84835 A 84838 A 84838 A 84938 A 84938 A 84938 A 84938 A 84938 A 84938 A 84938 A 84939 A 926141 9226142 1926161 1926172 1926501 1926501 1926502 1926501 1926503 1926500 1926500 1926500 1926500 1926500 1926500 1926500 1926600 1926830	Jahric Coast Line Uobile Sneam Boxcar. LDX Demonstrator PS-2 (D Hopper Car. 7 9 Wabash PS-4 fic wi40 'Trailer ea. Jibson Wine 8000 Callon Tank Car. TW 66' Mill Gondola #400664 TW 66' Mill Gondola #400675 CK 66' Mill Gondola #35005 CK 66' Mill Gondola #35007 CK 66' Mill Gondola #35007 CK 66' Mill Gondola #35055 9 David Ind. Cylindrical Hopper ea. Santa Fe Bunk Car #196754. Rio Grande Bunk Car #196754. Rio Grande Bunk Car #32380 Rio Grande Bunk Car #32381 Union Pacific Bunk Car #32381 Union Pacific Bunk Car #306118. MOW Bunk Car #306118. MOW Bunk Car #3096118. MOW Bunk Car #30978. Mor Bunk Car #30978. Mor Bunk Car #30978. Mor Bunk Car #30978. Mor Bunk Car #30978. MOW	33.00 44.95 69.95 41.95 41.95 41.95 41.95 59.95
84128 T 84478 o 84878 o 84835 A 84835 A 84836 A 84836 A 84838 A 84939 A 926141 1926161 1926162 1926163 1926172 1926163 1926672 1926501 1926501 1926502 1926550 1926550 1926550 1926550 1926550 1926550 1926550 1926550 1926550 1926622 202642 2026422	Jahric Coast Line Uobile Sneam Boxcar. LDX Demonstrator PS-2 (D Hopper Car. 7 9 Wabash PS-4 fic wi40 'Trailer ea libson Wine 8000 Gallon Tank Car. TW 66 Mill Gondola #400675 CM 66 Mill Gondola #35005 CM 66 Mill Gondola #35007 OK 66 Mill Gondola #35007 OK 66 Mill Gondola #35007 J9 David Ind. Cylindrical Hopper ea. Santa Fe Bunk Car #196754. Rio Grande Bunk Car #196754. Rio Grande Bunk Car #2380 Rio Grande Bunk Car #2384 Rio Grande Bunk Car #2387 Union Pacific Bunk Car #90873 U.P. Safety CA-4 Caboose Bartlet Grain PS-2CD Cov Hopper #5510. Contrail PS-2CD Covered Hopper. Ey Thomas Skeleton Log Car 2pk. #12. Hy Thomas Skeleton Log Car 2pk. NY & PRR Skeleton Log Car 2pk. NY & PRR Skeleton Log Car 2pk. NY & PRR Skeleton Log Car 2pk. Uniothreastern Caboose. Detroit Saft PS-2CD Coverd Hopper. Contrail (Rdg Patch) NE Caboose. Detroit Saft PS-2CD Coverd Hopper. Rodocers Grain PS-2CD Coverd Hopper. NY & PRR Skeleton Log Car 2pk. NY & PRR Skeleton Log Car 2pk. NY & PRR Skeleton Log Car 2pk. Contrail Rdg Patch) NE Caboose. Detroit Saft PS-2CD Coverd Hopper. NY 60 'Single Door Boxcar #56416. NYC 60 'Single D	33.00 44.95 69.95 41.95 41.95 41.95 59.95 64.95 64.95 64.95 64.95 64.95 59.95
84128 T 84478 o 84878 o 84835 A 84835 A 84836 A 84836 A 84836 A 84936 A 1926141 1926161 1926162 1926162 1926163 1926630 1926501 1926501 1926501 1926500 1926500 1926500 1926500 1926500 1926500 1926500 1926500 1926500 1926500 1926500 1926600 1926500 1926600 1926000 1926000 1926000000000000000000000000000000000000	Jahric Coast Line Uoble Sneam Boxcar. LDX Demonstrator PS-2 (D Hopper Car. 7 9 Wabash PS-4 fic wi40 'Trailer ea libson Wine 8000 Callon Tank Car. TW 66 Mill Gondola #400665 CM 66 Mill Gondola #35005 CM 66 Mill Gondola #35007 CM 66 Mill Gondola #35007 CM 66 Mill Gondola #35007 CM 66 Mill Gondola #35007 ID David Ind. Cylindrical Hopper ea. Santa Fe Bunk Car #196754 Rio Grande Bunk Car #2380 Rio Grande Bunk Car #2384 Rio Grande Bunk Car #2384 Rio Grande Bunk Car #2384 Rio Grande Bunk Car #32387 Union Pacific Bunk Car #906118. MOW Bunk Car #99837 U.P. Safety CA-4 Caboose Bartlett Grain PS-2CD Cov.Hopper #5509 Bartlett Grain PS-2CD Cov.Hopper #5509 Bartlett Grain PS-2CD Cov.Hopper #5509 Bartlett Grain PS-2CD Cov.Hopper #5510. Conrail PS-2CD Covered Hopper. Ely Thomas Skeleton Log Car 2pk. #1. Ely Thomas Skeleton Log Car 2pk. MY & PRR Skeleton Log Car 2pk. Canadian Pacific 60' Single Door Boxcar 856416. NY G 60' Single Door Boxcar #56416. NY G 60' Single Door Boxcar #56416. NY G 60' Single Door Boxcar #56451. NY G 60' Single Door Boxcar #564	33.00 44.95 69.95 44.95 41.95 41.95 41.95 59.95 59.95 59.95 59.95 59.95 59.95 59.95 59.95 59.95 59.95 59.95 59.95 59.95 59.95 59.95 59.95 59.95 64.95 64.95 64.95 64.95 64.95 64.95 59.95 64.95 59.95 64.95 59.95 59.95 64.95 59.95 64.95 59.95 64.95 59.95 64.95 64.95 59.95 59.95 59.95 64.95 59.95 59.95 59.95 64.95 59.95 59.95 64.95 64.95 64.95 59.95 59.95 64.95 64.95 64.95 59.95 64.95 64.95 64.95 64.95 64.95 64.95 64.95 64.95 64.95 64.95 64.95 64.95 64.95 64.95 59.95 64.95
84128 T 84478 o 84878 o 84835 A 84835 A 84836 A 84836 A 84838 A 84938	Jahric Coast Line Uoble's Rearborner T 9 Wabash PS-4 fic wi40 'Trailer ea Jibson Wine 8000 Callon Tank Car. TW 66' Mill Gondola #400664 TW 66' Mill Gondola #400675 CK 66' Mill Gondola #35005 CK 66' Mill Gondola #35007 CK 66' Mill Gondola #35007 CK 66' Mill Gondola #35007 CK 66' Mill Gondola #35007 Jahrie Bunk Car #196752 Santa Fe Bunk Car #196752 Santa Fe Bunk Car #196752 Santa Fe Bunk Car #196754 Rio Grande Bunk Car #2380 Rio Grande Bunk Car #2380 Rio Grande Bunk Car #2380 Mill Gondola Ziele Carl #2381 Union Pacific Bunk Car #906118. MOW Bunk Car #99837 U.P. Safety CA4 Caboose Bartiett Grain PS-2CD Cox Hopper #5509. Bartiett Grain PS-2CD Cox Hopper #5510. Cornail PS-2CD Coxet Hopper. Ely Thomas Skeleton Log Car 2pk. MY & PRR Skeleton Log Car 2pk. Candain Pacific 60' Single Door Boxcar. Conrail (Rdg Patch) NE Caboose. Detroit Stl PS-2CD Covered Hopper. Producers Grain PS-2CD Covered Hopper. Producers Grain PS-2CD Covered Hopper. NY 60' Single Door Boxcar #564151. NYC 60' Single Door Boxcar #564151. Penn Central 60' Single Door Boxcar. Central Soya PS-2 Hopper #118. MKT Bot Car #3257 MKT Buk C	33.00 44.95 49.95 49.95 41.95 41.95 59.95 64.95 64.95 59.95 59.95 59.95 64.95 59.95 59.95 64.95 59.95 59.95 59.95 64.95 59.95
84128 T 84478 o 84878 o 84835 A 84835 A 84835 A 84836 A 84838 A 84939 A 84939 A 84939 A 84939 A 84939 A 84939 A 84939 A 84839 A 84939 A 84939 A 84839	tanic Coast Line Uobile Sneam Boxcar. LDX Demonstrator PS-2 (D Hopper Car. 7 9 Wabash PS-4 fic wi40 'Trailer ea. itison Wine 8000 Callon Tank Car. TW 66' Mill Gondola #400664 TW 66' Mill Gondola #400675. CM 66' Mill Gondola #35055 9 David Ind. Cylindrical Hopper ea. Santa Fe Bunk Car #196752. Santa Fe Bunk Car #196752. Santa Fe Bunk Car #196754. Rio Grande Bunk Car #2384. Rio Grande Bunk Car #2384. Rio Grande Bunk Car #2384. Rio Grande Bunk Car #306115. Union Pacific Bunk Car #306118. MOW Bunk Car #308017. Union Pacific Bunk Car #306118. MOW Bunk Car #39837. UP, Safety CA-4 Caboose. Bartlett Grain PS-2CD Cov.Hopper #5510. Conrail PS-2CD Cov.Hopper #5510. Conrail PS-2CD Cov.Hopper #5510. Conrail PS-2CD Covered Hopper Ely Thomas Skeleton Log Car 2pk. #1. Ely Thomas Skeleton Log Car 2pk. MY & PRR Skeleton Log Car 2pk. CaNW Northeastern Catocose. Detroit Satt PS-2CD Covered Hopper Producers Grain PS-2CD Cov.Hopper #56416. Pend Cart #32527. MKT Bunk Car #32527. MKT Bunk Car #32527. MKT Bunk Car #3257. MKT Bunk Car #X-2121. American Stele 65' Mill Gondola. Ponsylvania 65' Mill Gondola. Ponsylv	33.00 44.95 69.95 41.95 41.95 59.95
84128 T 84478 o 84878 o 84835 A 84835 A 84836 A 84836 A 84836 A 84838 A 84938 A 84938 A 1926141 1926162 1926162 1926163 1926172 1926163 1926501 1926501 1926500 1926550 1926550 1926550 1926550 1926550 1926550 1926640 1926840 1926840 1926840 2026422 2026442 2026421 202642 2126300 2126300 212631 2126350 212631 212641 212641 2126451 212	Jahric Coast Line Uoble Sneam Boxcar. LDX Demonstrator PS-2 (D Hopper Car. 7 9 Wabash PS-4 fic wi40 'Trailer ea libson Wine 8000 Gallon Tank Car. TW 66 Mill Gondola #400665 	33.00 44.95 69.95 41.95 41.95 41.95 59.95 59.95 59.95 59.95 59.95 59.95 59.95 59.95 59.95 59.95 59.95 59.95 59.95 59.95 59.95 59.95 69.95 69.95 69.95 69.95 69.95 64.95 64.95 64.95 64.95 59.95 64.95 59.95 64.95 59.95 59.95 59.95 64.95 64.95 59.95 59.95 59.95 64.95 64.95 64.95 64.95 64.95 64.95 64.95 64.95 64.95 59.95 59.95 59.95 59.95 59.95 59.95 59.95 59.95 64.95 64.95 64.95 64.95 64.95 64.95 64.95 64.95 64.95 64.95 64.95 64.95 64.95 64.95 59.95 59.95 59.95 59.95 59.95 59.95 59.95 64.95 59.95 64.95 59.95 64.95 59.95 64.95 59.95 64.95 64.95 64.95 64.95 64.95 64.95 59.95 59.95 59.95 64.95 59.95 59.95 64.95 59.95 64.95 59.95 59.95 64.95 59.95 59.95 64.95 59.95 59.95 59.95 64.95 59.95 59.95 59.95 64.95 59.95 59.95 59.95 64.95 59.95 59.95 59.95 59.95 64.95 59.95 59.95 59.95 64.95
84128 T 84478 o 84878 o 84835 A 84835 A 84836 A 84836 A 84836 A 84838 A 84938 A 84938 A 84938 A 84938 A 84938 A 84939 A 926141 1926161 1926162 1926162 1926172 192642 1926501 1926501 1926501 1926500 1926500 1926500 1926500 1926500 1926500 1926500 1926500 1926500 1926500 1926500 1926500 1926840 1926542 2026422 2026421 2026422 2026421 2026421 2026421 2026421 2026421 2026422 2026421 2126530 2126651 2126300 2126651 2126300 2126651 212641 2126441 2126441 2126441 21264451 21264451 2126441 21264451 2126441 21264451 2126451 2126451 2126650	Jahric Coast Line Uoble's Neam Boxcar. LDX Demonstrator PS-2 (D Hopper Car. 7 9 Wabash PS-4 fic wi40 'Trailer ea Jibson Wine 8000 Callon Tank Car. TW 66' Mill Gondola #400675 CM 66' Mill Gondola #35005 CM 66' Mill Gondola #35007 CM 66' Mill Gondola #35007 CM 66' Mill Gondola #35007 Jahren Cylindrical Hopper ea. Santa Fe Bunk Car #196754 Kio Grande Bunk Car #2384 Rio Grande Bunk Car #2384 Rio Grande Bunk Car #2384 Rio Grande Bunk Car #2384 Rio Grande Bunk Car #2384 MOW Bunk Car #99837 UP. Safety CA-4 Caboose Bartlett Grain PS-2CD Cox-Hopper #5509 Bartlett Grain PS-2CD Cox-Hopper #5509 Dartlett Grain PS-2CD Cox-Hopper #5509 Bartlett Grain PS-2CD Cox-Hopper #5509 Bartlett Grain PS-2CD Cox-Hopper #5509 Bartlett Grain PS-2CD Cox-Hopper #5509 Conrail (PS-2CD Cox-end Hopper. Ely Thomas Skeleton Log Car 2pk, #1. Ely Thomas Skeleton Log Car 2pk, #2. Long Bell Skeleton Log Car 2pk, #2. Long Bell Skeleton Log Car 2pk. WY & PRR Skeleton Log Car 2pk. WY & PRR Skeleton Log Car 2pk. MY Burk Car #3257 MKT Buck Car #3257 MKT Kitchen Car Pensylvania 65 Mill Gondola. BNSF Beer Car #782404 Rio Grande Beer Car #50816 MKT Kitchen Car Canadian Pacific Burk Car #19900 Western Pacific Beer Car #19000 Western Pacific Beer Car #19000 Western Pacific Beer Car #19000 Western Pacific Beer Car #19000 Mestern Pacific	33.00 44.95 49.95 49.95 41.95 41.95 59.95 64.95 59.95 64.95 59.95 64.95 59.95 64.95 59.95
84128 T 84478 o 84878 o 84835 A 84835 A 84835 A 84835 A 84838 A 84939 A 1926141 1926142 1926161 1926172 1926161 1926172 1926163 1926772 1926501 1926501 1926502 1926501 1926500 1926500 1926500 1926500 1926500 1926800 1926800 1926800 1926800 1926800 1926800 1926800 1926800 1926800 1926800 1926800 1926800 1926800 1926800 1926800 1926800 1926800 1926800 1926800 1226800 2126800 2126800 2126600 2126600 2126600 2126600 2126600 2126600 2126600 2126600	Janic Coast Line Uoble Sneam Boxcar. LDX Demonstrator PS-2 (D Hopper Car. 7 9 Wabash PS-4 fic wi40 'Trailer ea. ibson Wine 8000 Callon Tank Car. TW 66' Mill Gondola #400664 TW 66' Mill Gondola #400675 CK 66' Mill Gondola #35055 [9 David Ind. Cylindrical Hopper ea. Santa Fe Bunk Car #196752. Santa Fe Bunk Car #196752. Santa Fe Bunk Car #196754. Rio Grande Bunk Car #32384 Rio Grande Bunk Car #32384 Rio Grande Bunk Car #32384 Inion Pacific Bunk Car #32384 Union Pacific Bunk Car #32387. Union Pacific Bunk Car #306115. UNION Pacific Bunk Car #306115. UNION Pacific Bunk Car #306118. MOW Bunk Car #399837. UP. Safety CA-4 Caboose. Bartlett Grain PS-2CD Cov. Hopper #5509. Bartlett Grain PS-2CD Cov. Hopper #5510. Corrail PS-2CD Cover Hopper. Ely Thomas Skeleton Log Car 2pk. #1. Ely Thomas Skeleton Log Car 2pk. Calvw Northeastern Caboose. Detroit Salt PS-2CD Covered Hopper. Producers Grain PS-2CD	33.00 44.95 49.95 49.95 41.95 59.95 64.95 59.95 64.95 59.95 64.95 59.95 64.95 59.95 64.95 59.95
84128 T 84478 o 84878 o 84835 A 84835 A 84836 A 84836 A 84836 A 84836 A 84939 A 1926141 1926161 1926162 1926161 1926162 1926163 1926501 1926501 1926502 1926501 1926550 1926550 1926550 1926550 1926550 1926550 1926550 1926550 1926550 1926550 1926500 1926500 1926500 1926620 2026422 2026442 2026442 2126651 2126310 2126330 2126330 2126330 2126341 2126441 2126441 2126441 2126441 2126441 2126659 2126300 2126300 2126300 2126300 2126300 2126310 2126310 2126310 2126310 2126310 2126310 2126310 2126310 2126310 2126310 2126310 2126310 2126310 2126320 2126310 2126320 2126310 2126320 2126310 2126320 2126310 2126320 2126310 2126320 2126310 2126320 2126310 2126320 212631	tanic Coast Line Uobile Sneam Boxcar. LDX Demonstrator PS-2 (D Hopper Car. 7 9 Wabash PS-4 fic wi40 'Trailer ea. itison Wine 8000 Callon Tank Car. TW 66' Mill Gondola #400664 TW 66' Mill Gondola #400675 CK 66' Mill Gondola #35055 9 David Ind. Cylindrical Hopper ea. Santa Fe Bunk Car #196752. Santa Fe Bunk Car #196752. Santa Fe Bunk Car #196754. Rio Grande Bunk Car #2384 Rio Grande Bunk Car #2384. Rio Grande Bunk Car #2384. Rio Grande Bunk Car #2384. MOW Dunk Car #996115. Union Pacific Bunk Car #306118. MOW Bunk Car #3996118. MOW Bunk Car #3996118. MOW Bunk Car 200 Cov Hopper #5509. Bartlett Grain PS-2CD Cov Hopper #5510. Conrail PS-2CD Cov Hopper #5510. Conrail PS-2CD Cov Hopper #5510. Conrail PS-2CD Covered Hopper. Ely Thomas Skeleton Log Car 2pk. Wi & PRR Skeleton Log Car 2pk. Wi & PRR Skeleton Log Car 2pk. Uniettered Skeleton Log Car 2pk. CANW Northeastern Catoose. Detroit Salt PS-2CD Covered Hopper. Producers Grain PS-	33.00 44.95 69.95 49.95 41.95 59.95
84128 T 84478 o 84878 o 84835 A 84835 A 84835 A 84835 A 84838 A 84938 A 84938 A 1926141 1926142 1926161 1926172 1926161 1926172 1926172 1926501 1926501 1926501 1926500 1926500 1926500 1926500 1926500 1926500 1926800 1926800 1926800 1926800 1926800 1926800 1926800 1926801 2026422 2026422 2026422 2126310 2126300 2126631 2126310 2126300 2126631 2126341 2126431 21264451 21264	Janic Coast Line Uoble Sneam Boxcar. LDX Demonstrator PS-2 (D Hopper Car. 7 9 Wabash PS-4 fic wi40 'Trailer ea. ibson Wine 8000 Callon Tank Car. TW 66' Mill Gondola #400664 TW 66' Mill Gondola #400675 CK 66' Mill Gondola #35055 [9 David Ind. Cylindrical Hopper ea. Santa Fe Bunk Car #196752. Santa Fe Bunk Car #196752. Santa Fe Bunk Car #196754. Rio Grande Bunk Car #32384 Rio Grande Bunk Car #32384 Rio Grande Bunk Car #32384 Inion Pacific Bunk Car #32384 Union Pacific Bunk Car #32387. Union Pacific Bunk Car #306115. UNION Pacific Bunk Car #306115. UNION Pacific Bunk Car #306118. MOW Bunk Car #399837. UP. Safety CA-4 Caboose. Bartlett Grain PS-2CD Cov. Hopper #5509. Bartlett Grain PS-2CD Cov. Hopper #5510. Corrail PS-2CD Cover Hopper. Ely Thomas Skeleton Log Car 2pk. #1. Ely Thomas Skeleton Log Car 2pk. Calvw Northeastern Caboose. Detroit Salt PS-2CD Covered Hopper. Producers Grain PS-2CD	33.00 44.95 69.95 49.95 41.95 59.95

LIONEL 'LIONCHIEF' LOCOMOTIVES LIONEL 'LIONCHIEF' LOCOMOTIVES 2232010 New York Central Hudson LCPlus2.0......499.95 2232040 Lionel Lines Hudson LCPlus2.0......499.95 2232040 Lionel Lines Hudson LCPlus2.0.....499.95 2232101 Bitimore & Ohio 4-6-2 Pacific LC2.0....584.99 2232120 Lehigh Valley 4-6-2 Pacific LC2.0....584.99 2232120 Reading & Northern 4-6-2 Pacific LC2.0....584.99 2232130 Reading & Northern 4-6-2 Pacific LC2.0....584.99 2232101 Amtrak Genesis 50th Ann. #108....449.95 224020 Amtrak Genesis 50th Ann. #108....449.95 Amtrak Genesis 50th Ann. #160. Amtrak Genesis 50th Ann. #161. 2234060 Amtrak Genesis Phase IV #30 LC2.0... 449.95 2234060 Amtrak Genesis Phase IV #111 LC2.0.... 449.95 2234070 Amtrak Genesis Phase III #40 LC-2.0... 449.95 2234080 Amtrak Genesis Phase V 50th Ann. #46 449.95 223/220 223/160 223/100 595.00 14596/99 New Haven PA Alco 'ABA' Scale Santa Fe Dash-9 'Scale' (red/silver) 295.00 Souriern Pacific OP-9 199.00 New York Central GP-9 195.00 Canadian Pacific GP-9 225.00 Seaboard NW-2 (blue & orange) 350.00 Delaware & Hudson C-420 325.00 10000 Lelaware & Hudson C-420 325.00 18598 New York Central RS-11 (Scale) 325.00 18872 Wabash GP-7 3pcs Set 395.00 18892 PWC Burlington GP-7 225.00 1896149 Erie PAAlco AB' 450.00 24507 Milwaukee Road EF (AM C) 450.00 24520/21/22 Alaska F-3 ABBA's 'Scale' 995.00 28509 Florida East Coast GP-7 3pcs Set 395.00 28523 Soo Line SD40-2 (Scale) 375.00 159 95 150 04 LIONEL CONVENTIONAL DIESELS Preamble F-3 A-unit...... 125.00 Virginian Rectifier.. 125.00 Distrey EP-5 Electric w/horn 195.00 Milw. Road GP-9 w/6 Cars (FF#2) 495.00 Susquehana RS-3 w/case 175.00 Duluth Missible SD-18 w/case 175.00 Gulf, Mobile & Ohin PS 2 175.00 Gulf, Mobile & Ohio RS-3 w/case 175.00 IONEL STANDARD 'O' DIESELS LIONEL NON-POWERED DIESELS 1/58/ Wabash F-3 A-unit (PWC) 149.95 Delaware & Hudson PB-1 Alco 'Scale' 145.00 SF F-3 B-Unit w/Railsound (Blue/Yellow) .. 195.00 New York Central PB-1 w/Railsounds...... 225.00 Southern F-3 LEGACY B-unit (PWC)...... 225.00 34346 Solimem F-3 LEGACY B-Unit (FWC) 22300 38116 Baltimore & Ohio FTB -unit. 125.00 1933562 Long Island FA Power Cab Cat #609 299.95 2033133 EMD SD70M-2 #76 (Scale) 259.95 2033203 Florida East Coast SD70M-2 #106 (Scale) 259.95 2033203 Florida East Coast SD70M-2 #106 (Scale) 289.95 2033599 SVTX ES44A6C #1986 (Scale) 299.95

GRZYBO

TRAIN STORE



Bold Red Items

ON SALE

rder \$40 • PA Re Mir Not Re

	r typographical errors • Store Hours : che	
10201	LIONEL 'LEGACY' DIESELS Milwaukee Road Bi-Polar E-2. Southern Pacific DD35 Wabash E-8 AA'. Gulf.Mobile & Ohio S-2 Switcher #1007. Pennsylvania PA-1 Aloc 'AA'. 1 or 2033062 Rail Logix SD38 1 CITX SD70M-2 #140. 2 CITX SD70M-2 #141. 0 U.P. SD70AH 'Power by the People'. 1 Attantic Coast Line SD70ACe. BNSF SD70MAC (Pumpkin) #5526. 1 Antrak F40PH Phase III #206. 0 Linon Pacific DD35 #76. 0 Linon Pacific DD35 #76. 0 Linon Pacific DD35 #76. 0 Seston & Maine SW8 #801. BNSF SD70MAC #9721. BNSF SD70MAC #9789. 1 or 82 Burlington Northern SD-45. 1 New York Central C-Liner #4500. 2 Pennsylvania C-Liner #9571. New Haven C-Liner #792. New Haven C-Liner #793. 0 Conrail SW-1. BNSF SD7.	705 00
38496	Southern Pacific DD35	. 499.95
82140	Wabash E-8 'AA'	. 799.95
82235	Pennsylvania PA-1 Alco 'AA'	. 899.95
203306	1 or 2033062 Rail Logix SD38	. 475.00
203318	2 CITX SD70M-2 #141	. 475.00
203360	0 U.P. SD70AH 'Power by the People' 1 Altantic Coast Line SD70ACe	. 475.00 475.00
222201	1 BNSF SD70MAC (Pumpkin) #9526	. 599.95
223311	1 Amtrak F40PH Phase III #206 2 Amtrak F40PH Phase III #226	. 567.99
223317	0 Union Pacific DD35 #76	. 599.95
223321	0 New York Central Sharknose 'AA'	. 494.99 . 799.95
213357	0 Boston & Maine SW8 #801	. 435.00
223303	2 BNSF SD70MAC #9721 2 BNSF SD70MAC #9789	. 545.00
223308	1 or 82 Burlington Northern SD-45	. 499.95
223330	2 Pennsylvania C-Liner #9571	. 509.95
223329	1 New Haven C-Liner #792	. 509.95
223340	New Haven C-Liner #798 Conrail SW-1 BNSF 25th Ann. ES44AC #6075 Amtrak F40PH Phase V #401 Amtrak F40PH Phase IV #401 C SD90MAC Vetrans #7020 C SD90MAC (Gray) #7021 C SD90MAC (Gray) #7023 Southern Pacific F-7 'AA' Exclusive Racding A Northern SD407_#3314 (GTS Exclusive Reading A Northern SD407_#3304	. 494.99
223344 223372	1 BNSF 25th Ann. ES44AC #6075	. 595.00
223372	2 Amtrak F40PH Phase IV #401	. 567.99
223360 223361	1 CP SD90MAC Veterans #7020	. 545.00
223363	1 CP SD90MAC (Gray) #7021	. 545.00
223384 233362	0 Southern Pacific F-7 'AA'	1024.95
223399	4 Reading & Northern SD40-2 #3050	. 584.99
223399	A Reading & Northern SD40-2 #3050 5 Reading & Northern SD40-2 #3053 NEL 'TMCC' STEAM LOCOMO	. 584.99
18056	NYC J1E Hudson w/Vanderbilt Tender Comm.Vanderbilt Weathered Hudson	. 595.00
18067 28011	Comm.Vanderbilt Weathered Hudson C&O Articulated Allegheny (Scale)	. 795.00 . 895.00
28052	C&O Articulated Allegheny (Scale) Norfolk & Western Class A Articulated	. 795.00
28057 28059	Nortok & Western Class A Articulated Southern 4-3 Mountain (Scale) Western Pacific 4-8-2 Moutain (Scale) JLC Series U.P. Black Challenger-Scale . Nickel Plate Road 2-6-6-2 Mallet Pennsylvania 2-10-4 J-1a (Scale) Wheeling & Lake Erie 2-6-6-2 Mallet. Pere Marguette Berkshire #1226 (Scale). Itaioa Pacific Mallet 2, 8 8 (Scale).	. 595.00
28064	JLC Series U.P. Black Challenger-Scale .	1095.00
28076 28078	Pennsylvania 2-10-4 J-1a (Scale)	. 695.00
38012	Wheeling & Lake Erie 2-6-6-2 Mallet	. 695.00
38052 38065	Union Pacific Mallet 2-8-8-2 (Scale) POSTWAR REMAKE SETS	. 995.00
21759	POSTWAR REMAKE SETS	005.00
21782	PRR Congressional GG-1 Pass. Set	. 750.00
31727 31775	Rio Grande F-3 'AB' Freight Set	. 595.00
31776	Lackawanna #2219w FM Frt. Set	. 395.00
38342 38249	Santa Fe Alco Freight Set #1619	. 429.95
	Union Pacific Mailet 24-8-2 (Scale) POSTWAR REMAKE SETS Canadian Pacific F3 Pass. Set (sealed) PRR Congressional GG-1 Pass. Set Rio Grande F-3 'AB' Freight Set Burlington GP-7 Pass. Set #1562 Lackawana #2219w FM Frt. Set Santa Fe Alco Freight Set #1619 C&O GP-7 Freight Set #1285-500 LIONEL BOXED SET (NO T& C&O GP-7 Freight Set #1285-500 LIONEL BOXED SET (NO T& CAMEX W&ARG General Set Southern Pacific U36B Freight Set Southern CP-7 Diesel Freight Set Nather Wacht Set Nath V Wachnorse Weather Hopper Set Conrail GP-20 Mergrer F1. Set Nathy J Warhorse Weather Hopper Set Nathor GP-3 Trailer Cars & BW Santa Fe U28CG Scale Freight Set Love USA SD60 w/50 State Cars & BW Santa Fe U28CG Scale Freight Set Liove USA SD60 w/50 State Cars & BW Santa Fe U28CG Scale Freight Set Liove USA SD60 w/50 State Cars & BW Santa Fe U28CG Scale Freight Set Liove USA SD60 w/50 State Cars & BW Santa Fe U28CG Scale Freight Set Liove USA SD60 w/50 State Cars & BW Santa Fe U28CG Scale Freight Set Liove USA SD60 w/50 State Cars & BW Santa Fe U28CG Scale Freight Set LIONEL TUBULAR RT-R SET B &O General Steam Passenger Set C &MW (<i>P</i> Freight Set Low worn)	T)
1070 1608	AMEX W&ARR General Set	. 295.00
1970	Southern Pacific U36B Freight Set	. 295.00
1971 11704	Southern GP-7 Diesel Freight Set	. 225.00
11710 11733	C.P. Rail SD-40 St 'O' Freight (sealed)	. 350.00
11909	N&W J Warhorse Weather Hopper Set	. 695.00
11918 11934	Conrail GP-20 Merger Frt. Set Virginian Rectifier Hopper Set (sealed)	. 250.00
21753	Fire/Rescue Service Station Set	. 395.00
21789 28272	Norfolk Southern GP-9 Trailer Car Set LLove USA SD60 w/50 State Cars & B/W	. 395.00 2095.00
31748	Santa Fe U28CG Scale Freight Set-TMCC	. 595.00
1351	B&O General Steam Passenger Set	250.00
1354	Odiviv Of / Freight (Set box worth)	. 133.00
1615 1615	Cannonball Express (DC) -SEALED Cannonball w/True Value Boxcar	. 125.00
1866	CP Rail 'Great Plains' Freight Set	250.00
11839 11935	SP&S Hooker Tank Car Set (sealed) Little League Baseball 4-4-2 Steam Frt Soo Line GP-9 Trailer Train Set	. 295.00
31910	Soo Line GP-9 Trailer Train Set LIONEL 6464 SERIES BOXCA	. 350.00
19247	6464 Series Boxcar 3-pack	. 195.00
19257 19266	6464 Series II Boxcar 3-pack 6464 Series III Boxcar 3-pack	80.00
19272	6/6/ Series IV Roycar 3-nack	75.00
19276 19292	6464 Series V Boxcar 3-pack 6464 Series VI Boxcar 3-pack 6464 Series VIII Boxcar 3-pack	50.00
29267	6464 Series VIII Boxcar 3-pack	80.00
29289 39203	6464 Series IX Boxcar 3-pack 6464 Series X Boxcar 3-pack Santa Fe 'Super Chief' 6464-196	99.95
19282	Santa Fe 'Super Chief' 6464-196	25.00
19289 19290	Monon 'Hoosier Line' 6464-197 Seaboard 'Silver Meteor' 6464-297	29.95
19291	Great Northern 6464-397.	39.95
19953 27776	Great Northern 6464-397 Lionel Corporation 6464-97 Variation 2pk, PRR -200 & CofG -375	25.00 74.95
29202	Santa Fe 'El Captain' 6464-497	45.00
29203 29218	Maine Central 6464-597 Vapor Records	35.00
29235	NYC Pacemaker 6464-510 MKT 6464-515	34.95
29236 29250	Lackawanna Phobe Snow 6464-199	44 95
29281 29282	Post-Merger LV/CNJ Overstamp 2pk. Archive 3-pack (NYC,GN, & Seaboard) Penn Central/New Haven Overstamped	59.95
29287	Penn Central/New Haven Overstamped	34.95
29291 39236	Santa Fe 6464-700 Western Pacific 6464-250	44.95
39253	Archive 3-pack (D&M,NS, & L&N) Western Pacific 6464-100 (Boy Set addon)	99.95
39257 52087	Western Pacific 6464-100 (Boy Set addon) TTOS New Mexico Central) 44.95 25.00

www.grzyboskitrains.com

GRZYBOSKI'S TRAINS CTT MAY ISSUE 2023

S&W PARTS SUPPLY

LIONEL PARTS DEALER AND AUTHORIZED SERVICE STATION #91 PROVIDING EXPERT REPAIRS TO PREWAR, POSTWAR AND OTHER MODERN LIONEL EQUIPMENT

EMAIL: trains@sandwparts.com WEB: www.sandwparts.com *Hours: Tuesday - Friday: 9AM-4PM EST* TEL - (518) 280-5197 762 Whitney Dr., Niskayuna, NY 12309 NY Sales Tax (where applicable) & shipping

DISPLAY SHELVES FOR YOUR TRAIN ROOM!



Satin Finish, Hardened Anodized Extruded Aluminum No Brackets Needed Raised Rails Hold Your Trains in Place 6 ft. Lengths, Expandable with Joiner Pins Supplied Special Cutting Available

 Combination "HO/S" Gauge\$22.00

 "O" Gauge\$30.00


 Combination "O/STD/LGB" Gauge\$44.00

 Plus UPS Shipping

RAIL STOPS - This extremely versatile product is designed to fit our shelves or similar shelving from HO/S gauge or O gauge to O/STD/LGB gauge. RAIL STOPS can be used any place along your shelves and will prevent your trains from being rolled along the rails. RAIL



STOPS fit all track and can be used in place of bumpers on train layouts. RAIL STOPS are \$12.00 per dozen. Plus shipping and handling.



RAIL END CAPS -The newest addition to Glenn Snyder Display Systems product line. Designed to trim the ends of our shelves or similar shelving. RAIL END CAPS will give a finished look to the end of your shelves and

will help prevent your trains from being knocked off the ends. Please specify when ordering: combination "HO/ST" gauge, "O" gauge or combination "O/STD/IGB" gauge. RAIL END CAPS are \$3.50 each, any size. Plus shipping and handling.

GLENN SNYDER DISPLRY SYSTEMS 5940 Woodlee Court • Orchard Park, NY 14127 Toll Free 1-877-852-4676 e-mail: glenn@gsds.com • www.gsds.com ALL PRODUCTS MADE IN USA Modern era notes

WITH BOB KELLER

Along those same lines

A few more thoughts on track selection



Bob and Kent Johnson sort through track components before starting on the building phase of a project layout. There's definitely a plan to follow here, but not everyone does it that way.

■ **MY COLUMN ON TRACK** in the March/April 2023 issue generated a bit of feedback. Really, that's putting it mildly.

I sure didn't intend to exclude certain track types. Let's be honest, though: you *could* build a layout with T-Rail, original Marx, or Super-O track, but you probably won't be finding it in quantity at your local hobby shop. It will take a lot of time and dedication to find enough of any of them to get that job done.


So, unless you have a vision of creating a specific time in toy train history, this is a case where it's OK to press the "easy" button and go with what is available at hand and in large quantity.

Not picking sides

Several readers asked me to cite a "best" track brand. No can do.

Each type has pluses and minuses, and has to be viewed through a filter of what you want your layout to look like and how you want it to operate. Nobody from the Layout Police is going to visit your home and give you a report card on your track, so you are encouraged to follow the "Sinatra plan" of doing it your way. Points to consider when starting to build a layout from zero:

1. If you are a stickler for prototypical detailing in a three-rail world, Atlas O 21st Century Track, GarGraves, or MTH's ScaleTrax may be your prime choice. But if they lack the right fitter sections, you need to cut them yourself. Be aware tubular track (Gar-Graves, K-Line, Lionel, or Menards) is



One of the first things to consider when laying track is sound abatement. Screwing it directly to plywood results in lots of noise. A layer of extruded foam can quiet things. fairly easy to cut with a motor tool or even a hacksaw.

- **2.** Track with a plastic base can be cut (or so I've heard), but the electrical connections are under the track and may be challenging to reconstruct.
- **3.** Noise *will* be a factor. Regardless of brand, if you bolt the track directly to the tabletop, you get noise and vibration. Using cork or rubber roadbed will mitigate some of the noise, but it will still rumble.
- **4.** Back in 1999, *Classic Toy Trains* built a two-level O gauge layout. One level had cork and ballast attached to the tabletop; the second used carpet padding that significantly deadened the sound. I suspect RealTrax or FasTrack would still have an echo-chamber effect without some sort of mitigation, because both are hollow underneath.

Those are some of the nuts-andbolts issues. The aesthetic, or visual angle, is up to you.

The O gauge world features some amazing layouts that can arguably be considered art. Most probably had a vision from the start. I suspect, though, most were created as the builders finished one stage and moved to the next.

The critical factor, then, is that the mountains and valleys and ups and downs may differ, but the track is still the track you started with.

Differing methods

CTT's founding editor, Dick Christianson, basically built the foundation and mountains on his layout before he put the track down. On the other hand, I put the track down and have shoehorned everything else into it. My layout will never be in *Classic Toy Trains*, but I'm perfectly happy with it.

So, if you are new to the hobby, or (like I was) a returning newcomer who probably knew more about care and feeding of O gauge trains when I was 10 than I did at 40, start slowly.

You may discover that the best track brand is the one that fits your mind'seye view of your layout. Then be sure

to factor in your skill level if you need to modify your track.

Don't overthink it – just do it and be sure to have fun!







National conventions 2023 in Concord, NC, Lionel's hometown Unique collectible engines and rolling stock Members-only website access to Lionel, Ives and AF historic catalogs Access to LCCA's standardized Modular O gauge layout system "Ask The Expert" for all model train questions **Five Member magazines per year** Free Lionel catalogs mailed to members* Four Buy/Sell magazines per year Free on-line listings to buy and sell trains **Kid's Club** Electronic membership option 10% Discounts on Lionel's online store** Access to LCCA online store *Only when printed by Lionel. **Some exclusions apply. Join now! Call (815) 223-0115 or visit our website for details and to join. LUBot EST 1970 The Best Toy Train Club on the Planet!™ 815-223-0115 · lionelcollectors.org



TRICK ELLIOTT'S O GAUGE LAYOUT

Seventy square feet may seem like enough room for an O gauge layout, but Rick Elliott will tell you getting everything he wanted for his model railroad proved to be a challenge. Careful planning and excellent modeling enabled this resident of Plano, Texas, to find spots for an MTH No. 30-9034 McDonald's and a vintage Marx No. 413A lighted switch tower, plus a barrel loader, bubbling oil field, and pipe company from Lionel. The engine taking center stage in this photo taken by Kennon Grose is a Lionel No. 58526 NW2 diesel switcher specially decorated in a sweet *Texas Special* paint scheme for the Lionel Collectors Club of America. Readers who are intrigued by the possibilities offered by layouts covering less than 100 square feet should check out the O and S gauge railroads and track plans showcased in *Toy Train Layouts for Small Spaces*, a special-interest publication created by the editors of *Classic Toy Trains* and still available by going to KalmbachHobbyStore.com

WANT TO CONTRIBUTE?

Please send your best pictures to CTT Photo Album,


21027 Crossroads Circle, Waukesha, WI 53187-1612 or email them to photoalbum@ClassicToyTrains.com. Digital photos must be taken with the camera set at the largest possible file size. Include your name, address, and daytime telephone number; a description of each image, including the gauge and make of the train; and the name of the photographer or layout owner if he or she is someone other than you. If your photograph is published, we will pay you \$50 as long as we have not previously bought the photo.

For more on photo specs, please go to trains.com/ctt/ magazine/contributor-guidelines/



GEROLD SLOTKIN'S S GAUGE LAYOUT

Photos of outstanding compact layouts in every gauge have flooded the Classic Toy Trains office ever since we finished our special-interest publication titled *Toy* Train Layouts for Small Spaces. The S gauge display built by Gerold Slotkin really tickles our fancy. He has filled the 6 x 9-foot two-level railroad in North Brunswick, N.J., with postwar trains and accessories from the American Flyer line by the A.C. Gilbert Co. Gerry photographed a pristine No. 372 Union Pacific GP7 road diesel pulling a string of colorful tank cars around a curve, passing by the Nos. 585 Tool Shed, 596 Operating Water Tower, and 768 Oil Supply Depot.



T STEVEN TRIPP'S O GAUGE LAYOUT

The problem faced by Steven Tripp about 10 years ago was a familiar one among model railroaders: How could he bring to life memories of coal mining in Pennsylvania and the railroads serving that industry during the steam-to-diesel transition era? Compounding the challenges was the fact that his home in Shenandoah, Texas, lacked a basement. Being a creative soul, Steve put a few ideas on paper before reaching out to Roger and Darcie Farkash at TW TrainWorx in Dallas. Together, they built a 50 x 110-inch O gauge display with two levels of action. Today, an MTH RailKing No. 30-2984-3 Alco RS1 road switcher creeps across a trestle, deafening the brakeman on a caboose below.




PHOTO ALBUM

YOUR PICTURES


→ RAYMOND SMITH'S O GAUGE LAYOUT

Lionel trains rumbling over circular main lines erected at different heights and surrounded by operating accessories, including this No. 397 Diesel-Type Coal Loader, combine to bring Raymond Smith back to his youth in the 1950s. Long ago, this O gauger modeler residing in Bradford, R.I. recalls, life didn't move quite as quickly as today, and kids enjoyed sharing their Lionel locomotives and rolling stock. Ray liked to join in the fun, although he was careful not to let his beloved No. 2353 Santa Fe F3 A-A combination roam too far from home. The levels of activity and simple yet effective scenery remind our host of the excellent three-rail operating display Lionel opened to the public in its New York showroom in 1949.

WAYNE COLABAUGH'S O GAUGE LAYOUT One glance at the picture Joe Phillips has shared of his good friend Wayne Colabaugh's O gauge layout, and you know they both like plenty of activity. Why, they couldn't even wait for the MTH Premier line No. 22-20636-2 Norfolk Southern AC4400CW to slow down before snapping this terrific shot. Nearby on Wayne's railroad in Stroudsburg, Pa., a train carrying military vehicles on flatcars moves steadily ahead. Freights consisting of as many as 40 Lionel and MTH pieces of rolling stock were common sights.







ROBERT MADISON'S O GAUGE MODEL RAILROAD

Every postwar enthusiast will admit to having a favorite kind of freight car. Pin down Robert Madison, and this resident of Westerly, R.I., will confess to a love of Lionel's short and long transformer cars. He will occasionally put together a train consisting of half a dozen of the memorable cars, with a work caboose at the rear. For our benefit, Bob fired up a No. 2056 small Hudson steamer with a No. 2020W whistle tender and then coupled the duo to a nicely restored No. 2461 transformer car. The beautiful backdrop showing Onota Lake, Mass., is an enlarged postcard. A station and trees complete this scene on his Cwm Llwyd layout. Bob took the name of his 50 x 60-inch O gauge layout from the Welsh words for "gray valley."

✓ RICK BORLAND'S O GAUGE MODEL RAILROAD

The three generations of farmers hard at work on Rick Borland's O gauge layout are reminiscent of the three generations in his family who have been enjoying Lionel trains since the mid-1950s. Rick received his first outfit as a youngster, and it included the No. 2338 Milwaukee Road GP7 road diesel shown cruising along the main line in Carrollton, Ohio. Rick introduced his kids to the hobby three decades later, and now his grandsons and granddaughter can be found operating the postwar trains on this 52 x 96-inch display whenever they visit.



WITH THE CTT STAFF



MODERN POWER. General Electric ES44AC and ES44DC diesel locomotives have been added to the Atlas O Premier Line. Road names for the ES44AC include Canadian Pacific (Hapag-Lloyd and Every Child Matters schemes), BNSF Ry. (Heritage II and Heritage II with post-2005 lettering), Canadian National (100th anniversary), Kansas City Southern (Safety Starts Here scheme), and Union Pacific (2022 scheme with and without American flag). The ES44DC is decorated for CSX (Western Maryland herald on cab side and "Spirit of Cincinnati"). The six-axle road units feature an ABS body; die-cast metal truck sides, pilot, and fuel tank; and ProtoSound 3.0 featuring Freight Yard Proto-Effects. The O gauge models are priced at **\$679.95** (price is subject to change based on electronic board availability and cost). To order, visit **shop.atlasrr.com** or stop by your favorite Atlas O retailer.



RIDE THE SLIDE. General American Transportation Corp. produced more than 5,000 of its 4,180-cubic-foot Airslide covered hoppers between 1963 and 1980 to handle bulk commodities. MTH's latest run of these O gauge RailKing cars (**\$69.95**) feature detailed ABS bodies, metal wheels and axles, die-cast 4-wheel trucks, operating metal couplers, and separate details including brake wheels and grab irons. Cars operate on O-31 curves. Road names include Southern, Chessie System, Conrail, and Union Pacific. To order, visit **mthtrains.com** or see your local retailer.



CARRYING THE MARKERS. The Northeast caboose is another new addition to the Atlas O Premier Line. The model **(\$89.95)** is decorated for Central RR of New Jersey (red and white), Conrail (blue and black), Lehigh Valley (green and white), Maine Central (orange and green), Norfolk & Western (blue and yellow), Reading Co. (green and yellow), and Union Pacific (Maintenance-of-Way Green with Chicago & North Western reporting marks and Operation Liefsaver logo in one road number). Each road name is offered in two numbers unless noted. The caboose has 1:48 scale dimensions and is designed for O-31 curves. Look for this model at your local Atlas O dealer in the second quarter of 2023.



REEFER BLOCK. New paint schemes and road numbers are being offered on the 40-foot steel refrigerator car from Atlas O. New schemes on the Master Line model include Western Fruit Express (with Northern Pacific and Northern Pacific Railway heralds in two numbers each), Burlington Northern (Maintenance-of-Way Brown in four numbers), and Central RR Co. of New Jersey (Ballantine Heritage: Bock, India Pale Ale, Export Dark, and XXX Ale in one number each). New numbers (four each) are offered on cars decorated for Bangor & Aroostook (orange and black) and Merchants Despatch Transport (New York Central, orange and brown). Features on the O gauge reefer (**\$92.95**) include die-cast metal ladders, stirrup steps, and grab irons; 50-ton solid-bearing trucks; and 33" wheels. The model, scheduled for release in quarter two of 2023, has a minimum diameter curve of O-36. **KEEP ON PUSHING.** The latest O gauge model being offered by the New Jersey Hi-Railers is an MTH Premier Line gondola with NYNJ reporting marks for New York New Jersey Rail. It models prototype idler cars used to load rolling stock onto car floats running between Bush Terminal in Brooklyn and Greenville Yard in New Jersey. Single cars are **\$90**; sets of two are **\$170**, with delivery expected by this summer. To order, contact the club at **njhirailers.com/shop**





THINGS THAT GO BOOM. Menards salutes the armed forces with the Military Boxcar with Shells. Each 10" model features opening side doors with four pallets of munitions inside. The O gauge boxcar features metal wheels and chassis, realistic wheel shocks, and operating couplers, and it can navigate O-27 curves. Available individually (No. 2797848; **\$24.99**) or in a 4-pack (No. 2793405; **\$84.96**). Visit your local Menards or **menards.com/trains**



HIGH-WIDE HAULER. Road names on this Atlas O Premier Line 75-foot depressedcenter flatcar include Penn Central; Atchison, Topeka & Santa Fe; Conrail; Kasgro Rail Lines; Pittsburgh & Lake Erie; TTX (modern logo with QTTX reporting marks); and Western Pacific. Each road name is offered in two numbers. The O gauge flatcar has an ABS body, die-cast metal trucks, and a transformer load. The model, priced at **\$89.95**, is scheduled for release in the second guarter of 2023. To order, visit **shop.atlasrr.com** or head to your local hobby shop.



BIG BOXES. A new run of Atlas O Master Line 53-foot intermodal containers is scheduled to arrive in hobby shops in the fourth quarter of 2023. The Jindo container will be offered in new paint schemes (Swift and EMP [ex-HUB and ex-Pacer]) and numbers (CSX ["How Tomorrow Moves" slogan]). The CIMC container will also be offered in a new scheme (Canadian Pacific) and numbers (HUB Group – Norfolk Southern). Each paint scheme is offered in six numbers; two different six-pack assortments will also be offered. Single containers will sell for **\$34.95**, and the six-packs will be priced at **\$209.70**.



QUICK AND EASY DETAILS. Ipswich Hobbies has released 3-D printed smokejacks based on Boston & Maine standard plans. The O scale parts are ideal for crossing shanties, yard offices, and section houses. A three-pack is priced at **\$5**. To order, visit **ipswichhobbies. com** or call **919-721-8757**.



MOVING THE BLACK DIAMONDS. This

Atlas O Premier Line four-bay hopper is decorated for Burlington Northern, Alaska RR, Chicago & Eastern Illinois, Conrail, Denver & Rio Grande Western, and Southern Pacific. A limited-edition three-pack decorated in fictional schemes for Central RR of New Jersey, Lehigh Valley, and Reading Co. is also available. The O gauge hopper has an ABS body; separate, factory-applied metal handrails; and a coal load. Single cars sell for **\$84.95**, and the three-pack is priced at **\$254.85**. The four-bay models are scheduled to arrive at brick-and-mortar and online Atlas O retailers in the second quarter of 2023.

WANT TO SUBMIT A PRODUCT? Send


complete ordering information and a large, hi-res photo file to hmiller@kalmbach.com or on a CD by mail to Hal Miller, Classic Toy Trains magazine, P.O. Box 1612, Waukesha, WI 53187-1612.

From KalmbachHobbyStore.com

The following special publications are in stock at the Kalmbach Hobby Store. All are available in print and digital formats. The digital editions are powered by Zinio and are compatible with PC, Macintosh, Android via Google Play app, iOS via AppStore, and Win8 devices.


THIS BUDD'S FOR YOU. Budd's popular selfpowered Rail Diesel Cars (RDCs) are chronicled in this documentary-style DVD from Rich Luckin. The 75-minute video traces the history of these unique

vehicles from their introduction in 1949 through the present day. Interviews with engineers who operated RDCs and passengers are also included. The DVD is offered by Classic Trains magazine and is priced at \$27.99.



A MIDWEST CLASSIC. Fallen Flags: Wisconsin

Central *Remembered* is the latest special issue from our sister magazine *Classic* Trains. The 100page publication features five maps, including a system diagram, and four



decades of stories about the WC from leading railroad journalists. The magazine also includes stories on the Fox River Valley and the Green Bay & Western (purchased by the WC in 1993), the Algoma Central (acquired in 1996), and the Canadian National, which purchased the WC in 2001. Print and digital editions are \$12.99 each, or you can get both for \$18.99. The digital edition is powered by Zinio and is compatible with PC, Macintosh, Android via Google Play app, iOS via AppStore, and Win8 devices.



YOUR GUIDE TO FUN. If

you're looking to make trains a part of your summer travel plans, you'll want to pick up a copy of the Tourist Trains Guidebook. From the editors of Trains magazine, the 9th edition is new and completely updated. It features more than 500 popular train rides, museums, special event trains, and railroad vacation destinations in the U.S. and Canada. The 376-page softbound book (\$22.99) is organized by region and includes maps, insider tips on the best times to go, what to see, and nearby activities.





TAKING ON COAL. Millhouse River Studio is offering a new automatic coal flood loader in classic wood and a modern version with simulated steel panels. It automatically loads cars as the train moves underneath at a scale 3-5 mph. Built-in sensors control the dispensing chute and stops the flow between cars. Unit operates until deactivated or it runs out of coal; it will hold approximately 120 oz. and the roof is removable for reloading. Classic Wood version is **\$1,535**; Modern Steel is **\$1,495**. Order and see videos at **millhouseriverstudio.com**



BRRRR THAT'S COLD. The Canadian Toy Train Association is offering 36' woodside reefers in paint schemes for Grand Trunk Pacific and Canadian Northern. Each of the MTH Trains Premier Line O gauge refrigerator cars comes in two road numbers. Cost is **\$70 US plus \$12 US** shipping per car. For questions and ordering information, please email **mlhorne@shaw.ca** or visit **canadiantoytrains.org**. Deilivery is expected sometime in late 2023.

Your Southern Connection	for
Guality O Gauge Products	5
· · ·	
ROUNDHOUSE	MILLE
SOUTH 🔍	IC DOMES
4611 S. Ridgewood Ave. • Port Orange, I	
PH. 386-304-7002/7003 📑 fa	cebook
Atlas 30138010 CSX SD40 wiProto 3.0 Atlas 30138012 Milwaukee Road SD40 wiProto 3.0	\$549.95
MTH 20-20888-1 Pennsylvania 44 Tonner w/P3.0	\$449.95
MTH 20-20000-1 Pennsywania 44 Tonner WP3.0 MTH 20-21552-1 Erie Lackawanna GP-35 w/P3.0	\$499.95
MTH 20-21552-1 Elle Lackawarina GP-35 wP3.0	\$499.95
MTH 20-21586-1, 20-21586-3, 20-21587-1, 20-21587-3 Sa	
F-3 ABBA (Plated) with Proto 3.0.	\$1495.00
MTH 20-21592-1, 20-21592-3, 20-21593-1, 20-21593-3 Fic	
Coast F-3 ABBA with Proto 3.0 (Uncataloged)	
MTH 20-94578 Santa Fe R50b Reefer (Plated)	
MTH 20-3848-1 Pennsylvania J-1 2-10-4 Proto 3.0	
MTH 20-3850-1 Chesapeake and Ohio T-1 2-10-4 P3	
MTH 30-1837-1 Nickel Plate Road Berkshire 3.0.	
MTH 30-20819-1 EMD ABA with Proto 3.0	\$549.95
MTH 30-20829-1 Pennsy Power & Light SW1500 P3.0	\$319.95
MTH 30-20863-1 Alaska Alco RS-1 with Proto 3.0	\$339.95
MTH 30-20886-1 Union Pacific AS-616 Proto 3.0	\$344.95
MTH 30-20887-1 Chicago Northwestern AS-616 PS3.0	\$344.95
MTH 30-20908-1 Pennsylvania SW9 with Proto 3.0	\$339.95
MTH 30-20911-1 Erie Lackawanna SW9 with Proto 3.0	\$339.95
MTH 30-20951-1 Western Pacific SD70ACe w/Cab P3	\$429.95
MTH 30-20957-1 L&N MP15AC with Proto 3.0	\$344.95
MTH 30-20959-1 Reading MP15AC with Proto 3.0	\$344.95
MTH 30-20973-1 GE Evolution ES-44 PS 3.0 w/Cab	\$429.95
MTH 30-20975-1 Halloween ES-44 PS 3.0 w/Cab	\$429.95
MTH 30-20978-1 Union Pacific ES44 with Proto 3.0	\$359.95
MTH 30-20979-1 Lehigh Valley ES44 with Proto 3.0	\$359.95
MTH 30-68180, 81, 82. 83 DRG 8 Car Passenger Set	\$549.95
MTH 30-68212 Santa Fe 4 Car Streamline Set (Plated)	
MTH 30-76190 Kennywood Park Pacer Flat w/Trailer	
MTH 30-7830 Iron City Modern Reefer #1	\$199.95
MTH 30-79225 Coors Light Operating Aquarium Car	\$199.95

Freight charges added to ALL orders. www.roundhousesouth.com

JOIN TCA! Friendships that Last a Lifetime!

Here are just a few great TCA benefits:

- TCA Train Meets (including York, PA!)
- ***3*** Publications: The Train Collectors Quarterly, National Headquarters News & TCA E-Train, our online magazine
- TCA x-change (online marketplace)
- National Toy Train Museum {
 FREE
 Admittance!
- Toy Train Reference Library



Call or visit us online for your application today! 717.687.8623 www.TCAtrains.org WITH ROGER CARP

Lionel's No. 150 Telegraph Pole Set

Get to know this overlooked trackside item from the 1940s

ONE GREAT BENEFIT

of researching and writing *Lionel Trains of the 1940s*, the latest special-interest publication from *Classic Toy Trains*, was discovering for the first time or coming across again a few lesspublicized trackside accessories. All but hidden at the back of the consumer catalogs were some notable items.

Paging through the catalogs Lionel issued in the late 1940s, I ran across the Nos. 70 Yard Light, 0209 Set of Barrels, and 919 Bag of Grass. I'd almost forgotten how interesting they looked and what they could do to make an O gauge railroad look better and seem

more realistic. Another over-

looked accessory that caught my eyes was the No. 150 Telegraph Pole Set. Cataloged from 1947 through 1950, it seemed worth studying and, as I explained in an article for Trains.com, adding to my collection.

Basic information

There wasn't a great deal to the 150.

Designers at Lionel wanted to provide anyone building a layout with miniature poles so they could model what was perhaps the archetypal railroad scene: the parade of telegraph poles erected alongside main lines everywhere in the country. Travelers and hobos, movie goers and singers easily envisioned the silvery wires strung from pole to pole to transmit messages of every sort. The flat orange printed box came with six brown plastic poles. Placed with them were the metal base clips owners could attach to the track ties, thereby securing the 67/8" poles in their upright position.

Instead of a printed instruction sheet tucked inside the rectangular box, Lionel printed on the underside of the lid an illustration of how to fit the clips to the round base of the poles (the company's circle-L logo was molded on them).

Alan Stewart, the author of the sixth volume of *Greenberg's Guide to Lionel Trains, 1945-*

ANTHONY AND A DATE

1969, described the artwork as printed in black or brown on a yellow background. He stated that two box sizes have been reported. "The smaller box, probably the later version, has

Long tradition

There isn't much more to say about the 150 set, which was priced at \$3 (\$37.82 today). Lionel dropped it from the line after the company's golden



>>> Go on a buying journey with Roger Carp as he focuses on Lionel's No. 150 Telegraph Pole Set on Trains.com/CTT. Learn how he researches and buys vintage toy train items.

the clip trough in the center with the poles spanning it. The larger box [of the 150] has the trough located along the bottom, below the poles."

Lionel offered the No.

Set between 1947 and

150 Telegraph Pole

1950. The 2023 edi-

tion of *Greenbera's*

Lionel Trains values

this trackside acces-

sory at \$20 in good

condition and \$41 in

excellent.

Pocket Price Guide to

anniversary year of 1950 and never revived it.

What should be remembered about the 150 is that it carried on a notable tradition at Lionel. Since the firm intro-

duced the No. 60 Telegraph Post in 1920, it had made individual poles and sets of six standard entries in its list of products.

Standard and O gauge modelers wanted to arrange painted metal poles by their main lines. They knew such means of communication were basic to transmitting information.

By the middle of the 20th century, the telegraph was virtually

obsolete in America, superseded by the telephone. The tall wood poles standing by main lines and sidings now made possible home phones and party lines. No need for youngsters to stick telegraph poles on their layouts. If they wanted modern effects, they would get the lightweight injection-molded telephone poles sold in the millions by Plasticville U.S.A. **GP**



NICHOLAS SM MODEL RA9LROAD9MG VISIT OUR WEBSITE,	"FOR ALL SEASOMS® "" or GIVE US A CALL	MIN. Order: \$30.00 -15% Restocking Fee on Returns Product information and Orders(610) 353.8585 lost domestic orders will follow shipping schedule below* \$0.00 - \$500.00 - \$15.00 \$500.01 - \$1100.00 - \$20.00 \$1100.01 - \$1500.00 - \$30.00 \$1500.01+ - \$50.00
2343 West Chester Pike Just 1 Minute of May/June 2023 Classic Toy Trains A	I-476 Exit 9	ders with Track, Power & Control Devices, Sets , Expansion ks, Oversized Items, & SALE ITEMS will be charged Actual Shipping No P.O. Box's, PA Residents Add 6% Sales Tax
Prices Subject to Chang	e Without Notice.	
Lionel Legacy Locomotives LIO684400 BN SD60M \$544.99 LIO6844008 CSX SD60M \$544.99 LIO684008 CSX SD60M \$544.99 LIO684008 CSX SD60M \$544.99 LIO685052 EMD SD70ACe \$539.99 LIO1933300 1/2 GE Demo ES44AC \$809.98 LIO1933540 NYC FAAA Set \$809.98 LIO1933562 Long Island FA Cab Car \$389.98 LIO1933560 ONYC Bipolar \$1169.98 LIO1933600 NYC FAAA Set \$809.98 LIO1933562 Long Island FA Cab Car \$389.98 LIO1933740 Reading FAAA Set \$809.98 LIO1933740 Reading FA AA Set \$809.98 LIO2031300 RBM&N Legacy T1 \$1529.98 LIO2031300 RBM&N Legacy T1 \$1529.98 LIO2033100 Mooristown & Eire S-2 \$499.98 LIO2033249 Alaska F7B Powered \$404.98 LIO2033210 UP SD70ACe #1411 \$539.98 LIO2033210 UP SD70ACe #1411 \$539.98 LIO203351 VTX ES44AC #1912 \$494.98 LIO203351 SVTX ES44AC #1912 \$494.98 LIO2131250 GM&O 4-6-2 \$1349.98 LIO213300 NYC E7 AA <td< td=""><td>MTH Locomotives MTH 20211391 Santa Fe FT A Unit\$409.99 MTH20214321 WC SD35\$459.99 MTH30205241 GE Demo ES44AC MTH30206061 CSX F40PH #9999 MT30206061 CSX F40PH #9999 MTH30207031 UP SD70ACe #1111 S319.99 MTH2092231 NS Hopper 4 PK Plated MTH2092231 NS Hopper 4 PK Plated MTH2093661 US Army Flat w. Humvee MTH2093661 US Army Vaffle Side Box MTH2093699 NS 50' DD Boxcar MTH2094284 Thermice Reefer MTH2094291 SF R50B Reefer MTH2094291 SF R50B Reefer MTH3068122 UP Flag Baggage Car MTH3068127 UP Bush 41 Baggage Car MTH3068127 UP Bush 41 Baggage Car MTH3073493 BNSF Tank Car MTH3073550 Exxon Tank Car (Plated) MTH3073554 Bio Fuel Tank Car MTH3073554 Bio Fuel Tank Car MTH3075631 IPL 4 Bay Hopper MTH3075631 RE&P Man Hopper Car</td><td>Not responsible for typographical errors OLocomotives Lionel Locos below are sold without warranty LIO68279X 6/7 Conrail SD38 \$475.00 LIO68426X 0/1 CSX SD40 \$500.00 LIO68426X 0/1 CSX SD40 \$500.00 LIO684443 GE Demo AC6000 Green \$500.00 LIO684844 GE Demo AC6000 Green \$500.00 LIO684844 GE Demo AC6000 Green \$500.00 LIO685018 ACL SW 7 \$400.00 LIO685219 Conrail Powered B \$350.00 LIO685219 Conrail Powered B \$350.00 LIO685219 LV FB-2 Superbase \$320.00 LIO685219 LV FB-2 Superbase \$320.00 LIO685219 LV FB-2 Superbase \$320.00 LIO685328 LV FB-2 Superbase \$320.00 LIO685380 Nicholas Smith Reefer \$10.00 LO619583 Nicholas Smith Reefer \$10.00 LIO619583 Nicholas Smith Reefer \$10.00 LIO619584 Nicholas Smith Reefer \$10.00 LIO619583 Nicholas Smith Reefer \$10.00 LIO619584 Nicholas Smith Reefer \$10.00 LIO619585 Nicholas Smith Reefer \$10.00</td></td<>	MTH Locomotives MTH 20211391 Santa Fe FT A Unit\$409.99 MTH20214321 WC SD35\$459.99 MTH30205241 GE Demo ES44AC MTH30206061 CSX F40PH #9999 MT30206061 CSX F40PH #9999 MTH30207031 UP SD70ACe #1111 S319.99 MTH2092231 NS Hopper 4 PK Plated MTH2092231 NS Hopper 4 PK Plated MTH2093661 US Army Flat w. Humvee MTH2093661 US Army Vaffle Side Box MTH2093699 NS 50' DD Boxcar MTH2094284 Thermice Reefer MTH2094291 SF R50B Reefer MTH2094291 SF R50B Reefer MTH3068122 UP Flag Baggage Car MTH3068127 UP Bush 41 Baggage Car MTH3068127 UP Bush 41 Baggage Car MTH3073493 BNSF Tank Car MTH3073550 Exxon Tank Car (Plated) MTH3073554 Bio Fuel Tank Car MTH3073554 Bio Fuel Tank Car MTH3075631 IPL 4 Bay Hopper MTH3075631 RE&P Man Hopper Car	Not responsible for typographical errors OLocomotives Lionel Locos below are sold without warranty LIO68279X 6/7 Conrail SD38 \$475.00 LIO68426X 0/1 CSX SD40 \$500.00 LIO68426X 0/1 CSX SD40 \$500.00 LIO684443 GE Demo AC6000 Green \$500.00 LIO684844 GE Demo AC6000 Green \$500.00 LIO684844 GE Demo AC6000 Green \$500.00 LIO685018 ACL SW 7 \$400.00 LIO685219 Conrail Powered B \$350.00 LIO685219 Conrail Powered B \$350.00 LIO685219 LV FB-2 Superbase \$320.00 LIO685219 LV FB-2 Superbase \$320.00 LIO685219 LV FB-2 Superbase \$320.00 LIO685328 LV FB-2 Superbase \$320.00 LIO685380 Nicholas Smith Reefer \$10.00 LO619583 Nicholas Smith Reefer \$10.00 LIO619583 Nicholas Smith Reefer \$10.00 LIO619584 Nicholas Smith Reefer \$10.00 LIO619583 Nicholas Smith Reefer \$10.00 LIO619584 Nicholas Smith Reefer \$10.00 LIO619585 Nicholas Smith Reefer \$10.00
LIO634120 TMCC Direct Lockon	LIO2133860 Lehigh Valley SW8\$469.98 LIO2133870 Penn Central SW8\$469.98 LIO2233861 Alaska SD70Mac #4001\$599.99 LIO2233868 Alaska SD70Mac Superbas \$499.99 MTH20207721 NJT P40 #4800\$444.99 MTH20207731 NJT P40 #4803\$449.99 MTH3071082 Strasburg Volt Meter Car\$69.99 MTH305211 Strasburg Bump & Go Trolley\$64.99	LIO2119160 Polar Express Searchlight Car Above has damaged box
WWW.nich		LIO2119350 Sparton Oil Tank Car\$48.99

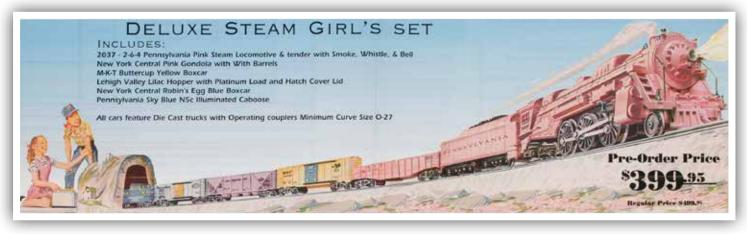
Questions & answers

WITH JOSEPH L. MANIA & THE CTT STAFF



Not whistling while she works

One family's Williams Girl's Train is too quiet



My grandparents kindly allow me to run their Williams reproduction of the Lady Lionel (Girl's Set) from the 1950s. Unfortunately, the whistle in the tender doesn't work well on certain pieces of the new tubular track installed on their O gauge home layout. Whenever I press the button to activate it, the sound either cuts off halfway, or it doesn't sound at all. We try to keep the track clean, too. – *Aaron Hanson, Conneaut, Ohio*

A Look first at the power going to the whistle tender. If the wheels or other pickups are dirty or corroded, the power will cut in and out to the whistle circuit.

Then focus on the transformer, because it can affect how the whistle works. If the transformer whistle circuit is in proper working order, it should activate all the Williams Electric Trains was one of a few toy train firms to market a reproduction of the Lady Lionel set, better known as the Girl's Train. The whistle in the tender should work.

prewar and postwar whistles and horns (as long as they're also in working order).

Things get a little more complicated with electronic whistles and horns. Their circuits are designed to ignore some errant fluctuations in the offset voltage and respond to others. Lionel transformers made during the postwar period put out a "dirty" offset voltage, but the postwar relays react to it by design.

To have a whistle not work on only certain sections of track seems odd. Try swapping out the sections of track where the whistle doesn't work. If the problem persists, it may be a problem with how the entire layout has been wired.



Controlling accessories

Q I feel like I've seen answers to this question in the past, but do you know of a rheostat or another device that can slow down Lionel's operating accessories so they don't dump coal or other kinds of freight too fast or too hard? Thanks in advance for your time and assistance. – *Tom James, Ballwin, Mo.*

A Not a problem to address this common question again. While you can use resistors, they will dissipate the excess current as heat. That can be dangerous if the resistor isn't protected properly.

Frankly, I think it will be much easier and more practical to use another small transformer for those accessories. It can be adjusted for each individual car as needed.

Magnetism on whistle tender

The solenoid on my Lionel No. 6466W whistle tender has taken on a permanent magnetic charge. As a result, the activation plate won't drop even if there's no current going to the tracks. However, when I do power the tracks, the whistle sounds. How can I kill the magnetism in the solenoid? – Wayne Antoniazzi, Henrico, Va.

While the core of the whistle relay can become slightly magnetized, it's a somewhat rare occurrence. I suggest you take off the body shell and manually drop



Between 1950 and '53, Lionel paired the No. 6466W early coal tender equipped with a whistle with a few low-end steam engines, including this No. 2035 from 1951.

the movable plate on the bottom of the relay so it's in the lower position.

Next, you should put your tender on the track and power it up. If the relay closes, you have a wiring issue. If not, blow the whistle and see if it sticks. If it does, see how much force it takes to make the plate drop. It should drop easily if it is from magnetism. There may be a mechanical bind from a bent or distorted part or a misrouted wire. Check to see and then you'll know what the problem is.

If you determine that it is magnetized, find someone with a demagnetizer. People who work on recording equipment use them to demagnetize recording heads in tape machines. Some computer repair shops use them to erase drives.

Postwar and modern-era Lionel transformers

Vive read in CTT about transformer safety and proper phasing. Therefore, I would like to know whether it's safe to couple a Lionel postwar Type-ZW transformer with a modern ZW using separate bricks? I don't want to cause any damage in the circuit board in the newer ZW. – Dick Slazak, West Seneca, N.Y.

A It seems best to me not to mix technologies. The postwar ZW uses a true sinusoidal wave, whereas the ZW-C uses phase firing to control voltage levels. Add the fact that some of the early "bricks" were wired in a reverse polarity, and there is a possibility of damage to electronic boards under certain circumstances.



More operators want to use a Lionel type-ZW transformer from the postwar era with its contemporary peer. Problems arise when you try to wire them in tandem.

HAVE A QUESTION?

Write to "Questions & Answers" at Classic Toy Trains, P.O. Box 1612, Waukesha, WI 53187-1612, or email us at qsandas@ClassicToyTrains.com and put the words "questions & answers" in the subject line.

LIONEL OPERATING TRAIN SOCIETY

The club for O-gauge operators!



Available to club members only. New from I "Mooving" the milk to keep the citizens of your layout well fed! Lionel's milk transporter is 11" long and features die-cast trucks and operating couplers. Limited edition - Order today! Just \$65 plus S&H.

New from LOTS! Final production graphics may vary

Lionel's 19th century "wooden" tank car salutes the historic Brushy Mountain Penitentiary and its current production of *End of the Line* Moonshine. Order now: limited production. *Just \$79.99 plus S&H*.

THE MOUNTAINS ARE CALLING! NEXT STOP: KNOXVILLE, TENNESSEE 44th Annual Convention - July 9-16, 2023

Highlights Include:

- * Great Smoky Mountain Heritage Center
- * Little River Railroad Museum
- * Tuckaleechee Caverns & Seismic Station
- * 1982 World's Fair Park-Southern Station
- * Hiwassee Loop to Copperhill Train Ride
- * Tennessee River Riverboat Cruise
- * Brushy Mtn Prison & Distillery Tour
- * Oak Ridge Home of Manhattan Project



Train Auction: July 14, 6:00 pm Hilton Knoxville Airport Hotel No reserve - No buyer's premium. Pre-register at website.

Train Show: July 15, 10-3 pm Hilton Knoxville Airport Hotel Train Sales - Layouts - Train Drag Races! Admission: \$8.00 (children free)

For membership, car purchase or convention info, visit www.lots-trains.org or call 513-598-8240

WITH BILL CLARK

Adding TMCC

Give your equipment sound and new features

■ I WATCH MANY AMERICAN FLYER AND S GAUGE GROUPS on

Facebook for interesting posts and ideas. Recently. I found a guy selling an American Models Chicago & North Western SD60 diesel that had been converted to run on TrainMaster Command Control. I decided to buy it and sell the same engine I had without the installed Lionel system.

I already had 15 locomotives equipped with TMCC or Legacy and really like the features they provide. American Models products are readily converted to Digital Command Control, but I don't want to add another system to my home layout.

I was very pleased with the engine and talked with the former owner about how

he had converted it to TMCC. What I learned was that Ed Goldin had done the work. His business is called Goldinhands (goldinhands.com). It's also an authorized Lionel Repair Station.

I had often thought of buying an AM Fairbanks-Morse Train Master road diesel, but I had held back because it didn't have a modern operating system. Now I had a way to break through my reluctance.

I called Ed and asked him to do the work. Then I had AM ship a Wabash Train Master to him for conversion.

Doing the work


Ed gets the electronics for the conversions from 3rd Rail/Sunset Models Inc. in San

Ramon, Calif. (3rdrail.com/err-3rdrail/ index.html). The firm is licensed by Lionel to sell TMCC electronics, as Lionel no longer operates the Electric RR Company.

For my conversion Ed needed to install a Mini Commander II TMCC Board, a RailSounds Commander Sound Board, plus a speaker. The speaker is a very thin model because of the limited space; it's a Railmaster (railmasterhobbies.com) DS1240-BOX.

In addition, Ed had to install mounting brackets for the boards and mill down the motor mount to make room for the different boards.

The engine ordered was a DC Hi-Rail unit with no extras. Of course, this can be



done with an AM locomotive currently in someone's fleet, too.

Much improved

The features of the revised engine are bidirectional headlights, diesel sounds that increase with engine revolutions, crew and tower talk, and engine start-up and shutdown. It does not have many of the features a Legacy board would have, and, unfortunately for me, Lionel doesn't sell those boards or license them.

Many of you reading this will be able to accomplish this conversion yourself. All the necessary components are available through 3rd Rail, along with the manuals from Electric RR Company products. I'm good with the American Flyer of the 1950s, but today's toy train technology is beyond what I will attempt.

I've also been considering having a postwar A.C. Gilbert steam engine converted to TMCC. Ed can do that, too. It includes a steam sound board and DC motor as well as TMCC. I would choose a Pennsylvania RR K5 Pacific or a New York Central Hudson for the conversion, as Lionel has never made new tooling for them.



The way to keep our toy train hobby alive is through utilizing new technology with items that have been available for a while – maybe even for decades. I hope this column has at least stirred the thoughts of doing so.

If you have suggestions about subjects you'd like to see in the column, please write to billstrains@aol.com and they can be considered. It would be great to know what topics are on your mind.



Bill Clark is a life-long S gauge operator and collector. In addition to his work for CTT, he has written reviews for S Gaugian magazine about American Flyer.



S Gauge Trains

Since 1981

Cars

Track

Figures



68 Pg. Catalog send \$10.00

American Models 11770 Green Oak Industrial Dr. Whitmore Lake, MI 48189

www.americanmodels.com



Join Top to Bottom or End to End 714-842-0672 www.SHOWCASE-EXPRESS.com



WITH LOU PALUMBO

The new wave

Toy train hobby never stops evolving

I OPENED THE DOORS TO THE UNDERGROUND RAILROAD

Shoppe back in September of 1985. Things have changed quite a bit in those 38 years, as our favorite hobby has continued to develop positively.

Looking back almost four decades, I recall the shelves in my store being filled with prewar and postwar Lionel trains, along with postwar American Flyer S

gauge and Marx O gauge. Maybe 10% of the trains I had for sale were currentproduction Lionel items.

What I was selling in my store reflected the interests of my customers. Most of them were looking for postwar Lionel and American Flyer trains and accessories still in their original boxes. Folks walked in, looked

around, and then bought them off the shelf. It was like I had a train show going on every time I opened the front door to my new and growing business.

Of course, things in our hobby never change. Lionel Trains Inc. was just getting started under the direction of the late Richard Kughn. His firm was making more and more great trains and promoting them in brand-new catalogs arriving two or three times per year.

People paid close attention to what was coming in. They started to buy the new stuff. Meanwhile, the quantity of postwar trains in like-new condition was starting to shrink.

Today, however, everything is different. Younger hobbyists, who were first introduced to toy trains by their parents in the 1980s, got used to the new products. They loved the new electronics and knew how to operate them. They also appreciated all the big steam engines and the modern diesels being offered by Atlas O, Lionel, MTH, and Williams.

Members of this younger generation of hobbyists didn't seem to care much about the postwar trains or care much

about their vintage value. Instead, they're concentrating on brand-new trains, systems of command control, and the construction of better layouts.

Layouts being built now are the exact opposite of what the previous generation liked. While the "fathers" of today's modelers had 80% of their model railroads filled with scenery and structures and only 20% with track, their "sons" have

reversed the proportion.

Younger hobbyists couple their model diesels to long trains passing through switches and operate via a variety of electronic commands. They like to run many trains at once and don't seem to be interested in taking up space with buildings and vehicles.

What a change from when I opened my business. Folks

building O and S gauge layouts then liked to create towns and scenery that reminded them of their youth. They lived in a dream world that typically featured a perfect village surrounded by beautiful trains that wrapped the whole scene when you looked at their layout.

I feel the new wave of toy train enthusiasts has made its stand on what it likes in this hobby. Change is good, and it will save the hobby in the future and help it thrive for many years to come.

At the same time, younger collectors and operators still drop by my store to buy these new and expensive trains being produced each year. They visit with their parents and become avid collectors of modern-era trains, with more great ones made each year.

There's room for everyone in this hobby, and that's why it remains so great. What's your game?

Keep searchin'.

LOU PALUMBO, the owner of the Underground Railroad Shoppe in New Castle, Pa., writes this exclusive column for Classic Toy Trains. He can be reached at 1906 Wilmington Rd., New Castle, PA 16105 or by email at trainplum@yahoo.com






mariostrains.com

Selling or Exhibiting at our shows is fun and profitable! Visit Trainshow.com and explore the Exhibitor information tab.



Traveling on the **Bellevue &**



Real has always been my deal!

STORY AND PHOTOS BY DON KLOSE

hen layouts with a New York setting appear in *Classic Toy Trains*, they typically highlight passenger traffic moving in and out of Grand Central Terminal or freight trains delivering perishables to New York City. On those O gauge railroads, the Pennsylvania RR or the New Haven dominates, especially if the builder likes electric-profile locomotives, such as GG1s or EP5s.

But if you travel north along the Hudson River until you reach Albany, the railroad scene changes dramatically. The landscape looks different, and the cities to the west along the Mohawk River near the eastern terminus of the Erie Canal have an aura all their own. This is the part of the Empire State I model on a 20 x 32-foot three-rail layout named the Bellevue & Schenectady RR. Come along to explore its network and facilities, and learn why realism is of the utmost importance to me.

The masters

My story began in December of 1957, with two proud grandparents who wanted to give me, their first-born grandson, a special gift for his first Christmas. A display at the local J.C. Penney department store spurred my grandmother to get me a Marx train my family set up every Christmas.

When I turned 10, the railroad bug bit me hard, and I wanted more than an oval of track on the floor. My grandfather had retired from the Tobin Meat Packing Co. and saw an opportunity to spend time with his grandson. Together, we built a 3 x 8-foot layout along a wall in his

Schenectady RR





3 Don never forgets to express gratitude to his grandparents for launching him on what has become a lifelong enjoyment of both toy and scale model trains.

basement. Over the next two years, the layout grew until it was 18 x 26 feet.

The two of us worked on it every weekend, and Grandpa worked on it during the week. He gave me progress reports on what he did, which left me more excited for Fridays to come so I could spend the weekend at my grandparents' home.

Around that time I started poring over

2 The deep commitment to realism guiding Don Klose is evident throughout his 20 x 32-foot Bellevue & Schenectady RR. However, the jade green scheme on the streamlined steam engine and tender from MTH reveal how Don will still take liberties on his freelanced O gauge layout.

copies of Model Railroader and Railroad Model Craftsman magazines and became enamored with the fine HO scale railroads showcased there, notably John Allen's Gorre & Daphetid and Whit Towers' Alturas & Lone Pine. Those modeling masters were who I dreamed of becoming!

My father supported my growing interest in model railroading. When I wanted to go to a train show or an open house, he was always ready to take my grandfather (who never learned to drive) and me. My favorite among the layouts I visited was the O scale railroad built by the New York Society of Model Engineers. Wow!

After my grandfather sadly passed away in 1968, my grandmother downsized, and eventually the railroad was dismantled and everything put away. But my passion for the hobby never waned during high school and college. I became an armchair modeler, doing little more than setting up track on the floor. However, after I married my high school sweetheart, Debbie, and we

purchased our home, I knew my dream railroad would become a reality.

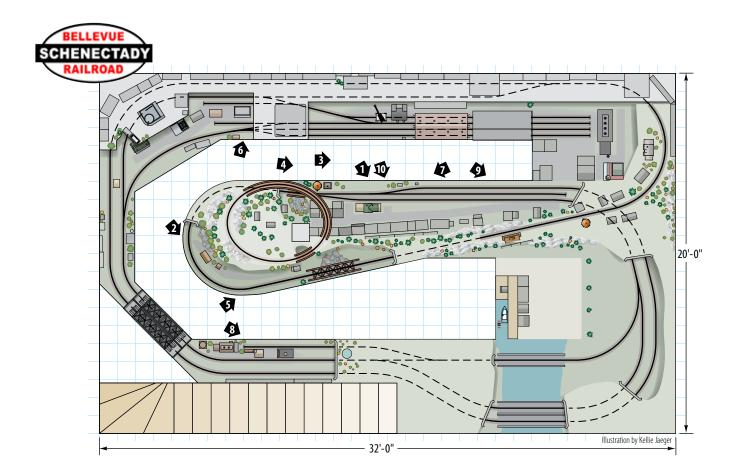
Family influences

And it truly has. The Bellevue & Schenectady RR, a fictitious division of the New York Central System, fills much of the basement. The B&S operates from Schenectady in upstate New York down to Wildwood Harbor (a representation of my family vacation home in Wildwood, N.J.).

The name of the railroad and its route reflect the history of my family and its connection with the New York Central. My great-grandfather, Jacob Klose, and many of his family came to America from Germany as boilermakers and steam fitters. They all found employment in the Central's shops in West Albany, rebuilding and maintaining steam locomotives until the late 1950s and the demise of steam.

The experience of my relatives and the great stories passed down have inspired everything I've done on the Bellevue &





The Bellevue & Schenectady RR, the O gauge layout designed by Don Klose, would not have come to life so thoroughly without the thoughtful suggestions and many hours of labor provided by several equally talented friends of his in the hobby. Don never hesitates to thank them. The numbered arrows correspond to the numbers in each of the captioned photographs he took for this exclusive article.



The basement housing the B&S features comfortable flooring, abundant lighting, and beautiful cabinetry. Don made sure the environment for his O gauge layout complemented his outstanding modeling to create a most inviting spot for his family and visiting friends.

AT A GLANCE

Don Klose's Bellevue & Schenectady RR Gauge: 0

Dimensions: 20 x 32 feet

Track: GarGraves

Switches: Ross Custom Switches

Motive power: K-Line, Lionel, MTH, 3rd Rail, Weaver, Williams

Rolling stock: K-Line, Lionel, MTH, 3rd Rail, Weaver

Controls: Lionel type-ZW and MTH No. Z-4000 (4) transformers, with MTH Digital Command System and Lionel Legacy

Structures: Ameri-Towne, Downtown Deco, MTH, scratchbuilt

Vehicles: Corgi, Diecast Direct, Ertl, Solido

Figures: Arttista, Homies, Model Power, scratchbuilt





Every O or S gauge enthusiast building a layout can learn a lot from Don's knack for assembling realistic scenes such as this one, notably his thoughtful placement of figures.

Schenectady RR. Locations and structures reflect our heritage.

Here are a few basics about the B&S: I constructed it at home using L-girder benchwork. For the track, I went with GarGraves sections and then installed

5 Executives at the B&S concede passenger traffic is dwindling now that the New York State Thruway has been expanded. Even so, they insist they will never quit running the *Electric City Express*. The elegant look of its observation leaves you hoping they stick to their guns.

turnouts from Ross Custom Switches. The impressive transfer table in the main yard comes from Millhouse Studios.

I control trains via command control, having installed the Digital Command System from MTH and Legacy from Lionel. Remotes from both systems work smoothly, and I like being able to operate them with their apps on my iPad. Technology is a wonderful thing! Guests can use their smartphones or iPads to join me if they have installed the apps.

I made scenery from carved Styrofoam finished with the assortment of products sold by Scenic Express. Real rock and natural foliage fit in beautifully to complete the landscaping. It's amazing what's available to modelers now that could only be imagined 25 or 30 years ago.

Capturing history

Real has always been my deal, meaning I have gone out of my way to ensure the urban and industrial scenes duplicate actual sites and structures from the history of Schenectady and Wildwood. The same philosophy has influenced the landscaping and the weathering of rolling stock.

Schenectady, nicknamed the "Electric City," is famous for being the home of General Electric and Alco, the former American Locomotive Co. Its downtown, like that of so many cities in the Northeast, featured unique examples of architecture, some of which were preserved as the area was revived.

I wanted to replicate many of the architectural gems that made up downtown Schenectady during the 1950s and '60s. To do so, I enlisted the help of Maria and Mark Poklemba. We took dozens of photographs and searched for many others to capture the details of each building. Some of those structures we could build to scale; for others we had to use selective compression and focus on the eye-catching details of their facades.

In the Wildwood area, we tried to capture the unique nature of the seaside town, where my family has for four generations spent summer vacations. We built a boardwalk finished by Mark and Maria with



models of many of the places that made it famous along the Atlantic Coast. You'll find there a tramcar for guests and a pier with fun and games. Or you can stroll down to the pier and go whale watching aboard the *Spirit of Wildwood Harbor*. And yes, there's an amusement park with all your favorite rides.

Advertising in the form of scratchbuilt billboards and signage added to the sides of buildings reflects local interests while evoking nostalgia for a distant past. Adding to the sense of history are the sound boxes that emit urban and seaside sound effects. Viewers feel they have traveled back decades.

Unique roster

I wanted to develop special locomotives and rolling stock for the Bellevue & Schenectady. Designing unique paint schemes and logos was really enjoyable. I used the New York Central's "cigar band" logo and lightning stripe scheme, along with its distinctive Jade Green.

I even introduced a crack limited for passenger service known as the *Electric City Express* to serve our citizens. It's headed by an Alco E4 painted Jade Green. Few model railroad photographers have both the expertise and the equipment to create as effective and convincing a night shot as Don has done. You immediately imagine hearing the sounds and catching the sights of life in downtown Schenectady around 1965.



⁸ When the weather in upstate New York turns chilly in early November, workers compelled to handle tasks outdoors find ways to stay warm. Often, they will build a fire inside an empty oil drum. So much is going on here, you can spend several minutes investigating everything.





10 Among the many industries in upstate New York served by the B&S are a number of regional breweries. Don made sure his fictitious railroad had solid reasons for existing.

Every passenger car except one was named after the cities served by the B&S, including Bellevue, Schenectady, Center City, and Wildwood Harbor. I named the streamlined observation after the vice president of the railroad, my wonderful wife, Deborah A. Klose.

Freight cars were also painted in the New York Central's jade green. Visitors notice rolling stock I decorated for the Central New York RR. That line, which interchanges with the B&S, is the name of

Developing vignettes to suggest how people make a living in and around the railroad has long been a favorite activity for Don, and this picture reflects his skills at doing so.

the outstanding O gauge model railroad built and operated by my good friend Jim Policastro. Cars custom-painted with unique names are seldom seen on O gauge layouts, but for Jim and me it's part of the fun of this great hobby.

Other freight cars bear the names of local industries, including General Electric, Schenectady Chemical Co., and Tobin Meat Packing, where my dad, grandfather, and uncle once worked. A few others are MTH models created by Larry Lillo of Holly Beach Depot in Wildwood to recall businesses in that coastal community and nearby Cape May, N.J.

To advance the sense of realism I make sure to weather my rolling stock. Another friend, Steve Phetterplace, shared his talent for making freight cars appear old, used, and somewhat abused.

Shared wisdom

A book by Mary Bennett McKinney called *Shared Wisdom* has influenced my life by observing that every person has talent and a piece of wisdom. Her philosophy has been important to me in all aspects of my life, especially my hobby.

Building my railroad has taken time and talent. To progress further with the B&S, I called upon the wisdom and talents of other people. Besides the individuals whom I've mentioned, I gladly turned to Mike Lynch, Steve Phetterplace, Jack Smith, and Roger and Dorcie Farkash, plus the team at TW TrainWorx.

Everyone involved has made my layout special. I advise every modeler to enlist the help of others when planning and constructing a layout. The sharing of talent and the resulting camaraderie will make your life and the hobby a lot richer.


In fact, the B&S continues to do just that by helping me make new acquaintances while strengthening friendships. I remember the benefits of inviting to our home attendees of the national convention held by the Lionel Operating Train Society in 2006. Since then, I've hosted groups from the New York Central Historical Society and the National Model Railroad Association, along with local civic organizations, church groups, and historical societies. I invite all of you to learn more by going to my website: www.bellevueand schenectadyrr.com.

Little did my grandparents know the seed they planted in my life at that very first Christmas 65 years ago would grow until I had developed this wonderful O gauge layout. Neither could they have imagine the friendships it has enabled me to build. If Grandpa could only see it now! I hope he's smiling down on me.

EARLY S GAUGE 4-4-2s are worth more than you think


STORY BY GEORGE E. HOFFER

Comparing the values of Flyer Atlantics and Hudsons



The A.C. Gilbert Co. introduced its S gauge lineup to the toy train industry as well as children and families across North America in 1946 with an impressive total of five steam engines. Those locomotives was shown in the full-color consumer catalog as the motive power for an array of steam and passenger sets. Among the prominent members were a 4-4-2 Atlantic and a 4-6-4 Hudson.

The A.C. Gilbert Co. used five different steam locomotive castings as the motive power of its S gauge train sets in 1946, including the Nos. 300 4-4-2 Atlantic and 322 4-6-4 Hudson. The latter was considered a more deluxe (and expensive) model than the Atlantic, yet current values on the American Flyer collector market for the Atlantic are not that far below those of the Hudson.



A price paradox since the infancy of interest by train collectors in S gauge trains has been why the entry-level diecast metal Atlantics of the 1946-47 period have held a higher percentage of market value than the more impressive and highly promoted Hudsons of the same time. These values are without question market generated, but what's the reason?

Values from three years

To quantify these price disparities, we have relied on the values compiled for the 2023 edition of *Greenberg's Pocket Price Guide to American Flyer and Other S Gauge Trains* (available from KalmbachHobbyStore. com). As shown in the accompanying table, the No. 322 Hudson from 1946 (in excellent condition with no original box or wrapping) has a value only 2.7 times greater than that of the No. 300 Atlantic from the same time also in excellent condition without an original box.

To learn more about this disparity, let's analyze values for comparable locomotives cataloged later. First, we should focus on The No. 300 S gauge American Flyer Lines 4-4-2 Atlantic (mistakenly shown in the Gilbert catalog for 1946 with the number "301" on its cab) led a freight set and a passenger set .

American Flyer steam engines from 1952. Besides being one of the peak years for toy train sales, 1952 turned out to be the last year that both the Atlantic (early-production No. 302AC model) and the Hudson (No. K325) had die-cast metal boilers. The current value ratio for the 1952 Hudson steam engine compared to the Atlantic engine is 5.4. In other words, the Flyer Hudson from 1952 has a value 5.4 times greater than that of the Atlantic from the same year. By comparison, as



Relative Values of Selected American Flyer S Gauge Atlantic and Hudson Engines

Atlantic		Hudson		Comparative Value	
No. 300 (A)	\$52	No. 322 (A)	\$140	2.69x	
No. 300 (B)	\$43	No. 322 (B)	\$134	3.12x	
No. 302AC (B)	\$34	No. K325 (B)	\$185	5.44x	
No. 303	\$43	No. 326 (B)	\$246	5.72x	
	No. 300 (A) No. 300 (B) No. 302AC (B)	No. 300 (A) \$52 No. 300 (B) \$43 No. 302AC (B) \$34	No. 300 (A) \$52 No. 322 (A) No. 300 (B) \$43 No. 322 (B) No. 302AC (B) \$34 No. K325 (B)	No. 300 (A) \$52 No. 322 (A) \$140 No. 300 (B) \$43 No. 322 (B) \$134 No. 302AC (B) \$34 No. K325 (B) \$185	

Letters in parentheses refer to variations documented in the 2023 edition of Greenberg's Pocket Price Guide to American Flyer and Other S Gauge Trains.

already noted, the 1946 Hudson has only a 2.7 premium.

Finally, let's look next at steam engines cataloged and sold in 1955: The Nos. 303 Atlantic with a plastic boiler and 326 Hudson with a large motor. The Hudson is worth 5.7 times that of the Atlantic.

Drawing conclusions

I believe the genesis of the 1946-47 model value disparity is the A.C. Gilbert Co's rational decision to change its production mix to higher margin units. This is the same choice that automobile manufacturers have made in recent years in light of the microchip shortages.

Microchips have become the focal point of modern automotive architectures, much as electromechanical reverse units and miniature electric motors were for the A.C. Gilbert Co. and the Lionel Corp. right after World War II. Given the limited supply of a critical input that is common to the entire line, it makes good economic sense to change the product mix.

To protect revenues and profits back in 2021, executives at the Chrysler Corp. cut

The difference between values for the American Flyer No. 326 New York Central 4-6-4 Hudson from 1955 (beautifully illustrated in the consumer catalog issued for that year) and the No. 303 Atlantic from the same year is much greater than observed for engines from the 1946-47 period. production of the low-margined Jeep Compass by 92 percent from the previous year. However, they increased senior Jeep and RAM truck production by 44 percent when compared with 2020. The firm's financial results from the first half of 2021 vindicated the production mix change.

Seventy-five years ago, executives at the Gilbert Co. faced a similar dilemma: Use the supply-short components in lowermargined Atlantics or in higher-margined Hudsons? Be aware that American Flyer catalogs from 1946 through 1948 didn't show locomotives being offered as separate-sale items. Decision makers plainly were anticipating production constraints.

To demonstrate the positive revenue impact of a richer Gilbert production mix, let's next compare the lowest priced freight sets cataloged in 1947 relying on the 300 Atlantic and 322 Hudson, respectively (Nos. 4601 and 4611). Using suggested retail prices established by the Gilbert Co., we discover that a 4611 Hudson-powered set generated 2.7 times the revenue of the Atlantic-powered set.

A richer production mix naturally entails increased production costs. However, Gilbert internal production cost estimates from 1963 suggest those incremental costs were minimal.

For example, the "total factory cost" of producing the No. 21920 Missouri Pacific Alco PA diesel was \$6.16. The same document showed the "total factory cost" of the No. 24222 Domino Sugar covered hopper was 71 cents; a piece of S gauge straight track was 6.4 cents. Therefore, incremental cost increases would have been minimal for the Gilbert Co., especially given that Atlantics came with four-piece boilers, wire handrails, and complex side rods. The answer for the firm's decision makers was obvious: In a tight market, they would be wise to manufacture more American Flyer Hudson steamers and fewer Atlantics.

Because the Gilbert Co. produced relatively fewer Atlantics right after World War II as compared with Hudsons from the same years (and therefore, fewer Atlantics have survived), the price differential is not as great between the two as it is when focusing on later models (1952 and 1955). Don't be surprised if at the next train show you attend you end up paying more than you expect for an early Atlantic steam engine in excellent condition with its original box.

KALMBACH HOBBYSTORE

American Flyer Pocket Price Guide 1946-2023

This essential pocket-sized guide features current and updated product listings for American Flyer and



other S scale trains. The 33rd edition of this easy-to-read book is a valuable and reliable source of pricing presented in a handy size for use at your computer or carried to shows.

KalmbachHobbyStore.com

MILWAUKEE SPECIAL

By popular demand . . . a new Lionel passenger train! Here are totally new passenger cars, detailed to perfection and built to last a lifetime! And they are pulled by a rugged 4-4-2 die cast engine and long tender. Set includes two beautifully colored, authentic lighted Pullman cars and a lighted observation car. 8 curved and 6 straight tracks make up into a long extended oval layout. Another bonus! The die cast engine has smoke, headlight and the Electronic Mighty Sound of Steam and Whistle. It's total railroad realism. Transformer is 50-watt and controls forward and reverse. Layout space: No. 6-1387 27" x 54"



BREAKING NEW GROUND LIONEL'S MILWAUKEE SPECIAL

This heavyweight passenger outfit from 1973 was a landmark

STORY BY MARK SUEK

hen it's usually first encountered, Lionel's No. 1387 Milwaukee Special from 1973 seems to be just one more outfit from the early modern era. It's just a small steam engine and tender with a few cars. But further investigation reveals the set to be far from commonplace. This passenger set cataloged for just a year lays claim to several "firsts" in the long and glorious history of Lionel.

Eye-catching train

Before explaining why the Milwaukee Special stands out, let's review what came with the outfit. The box contained the steam engine and tender, three heavyweight passenger cars, track (eight curves and six straights), and a transformer. Everything needed for fun was packed inside.

On the point was a No. 8305 4-4-2 Atlantic with smoke and "Electronic Mighty Sound of Steam." Nice as the die-cast metal locomotive was, it paled in comparison to the 4-6-4 Hudson originally planned as the motive power. Top brass at Model Products Corp., the division of General Mills then manufacturing and marketing Lionel trains, bowed to pressure to cut costs and opted for the smaller engine. A prototype for the Hudson existed in the Lionel Archives.

The tender used with the Atlantic was a streamlined type with a water scoop underneath. It came decorated with a maroon stripe, gold trim, and gold "The Milwaukee Road" lettering. The powerful combination led a trio of matching heavyweight passenger cars. Remember that Lionel operators had been without a new heavyweight passenger car set to enjoy since 1950. Streamliners had been the rule ever since, and the original dies for the heavyweight cars might have been scrapped.

The 13½-inch-long cars included two Pullmans (Nos. 9500 *City of Milwaukee* and 9503 *City of Chicago*) and a No. 9502 *President Washington* observation. They had molded underbody detail, non-operating plastic couplers (packed in separate envelopes with a Phillips-head screw used to attach the couplers to the bottom of each car), frosted windows, vestibule gates, and a metal pickup assembly for the two internal light bulbs on one truck.

All cars came painted flat orange with a flat maroon clerestory. "The Milwaukee Road" lettering was stamped above the windows in gold with maroon shadowing. The car names were maroon, and gold car numbers appeared on the far left and far right ends of the body sides.

Breaking ground

Why did the Milwaukee Special stand out? It was the first passenger set produced and marketed during the modern era, which commenced in 1970. That was the first year Model Products Corp. was making Lionel electric trains. Released three years later, the Milwaukee Special was the first Lionel passenger outfit cataloged since the Nos. 11590 and 12780 in 1966.



The 1387 wasn't the last passenger set MPC put out. A year later came the No. 1487 Pennsylvania RR Broadway Limited. It stayed in the line for another year, being joined in 1975 by the No. 1587 Baltimore & Ohio Capital Limited. The latter, a beautiful heavyweight passenger train, was cataloged in 1975 only.

What else? The 1387 was the first heavyweight passenger car offering under the Lionel banner with a real road name on its flanks. It was also the first set to include the small heavyweight cars from then-new tooling, now known as "Baby Madisons."

Postwar aficionados will be quick to point out there were prior passenger car sets for the Canadian Pacific, Pennsylvania RR, and Santa Fe, plus the Rail Diesel Car set with components lettered for the Baltimore & Ohio. However, all of those sets used streamlined passenger car models.

Lionel sets did come with near-scale heavyweight passenger cars in the early postwar era. But the road name above the windows on those cars was "Lionel Lines."

Additional cars

One more factor distinguished the Milwaukee Special. Top men at MPC weren't content to provide just the two Pullmans and observation in the outfit. Between 1973 and '88, Lionel made a grand total of eight add-on cars, so a diligent collector could end up with an 11-car heavyweight train!

The parade began with three additional Pullmans produced as uncataloged releases late in 1973 and then placed in the cataloged line as separate-sale items for three consecutive years, starting in 1974. The Nos. 9501 *City of Aberdeen*, 9504 *City of Tacoma*, and 9505 *City of Seattle* featured "fast angle" metal wheels, realistic plastic trucks, and illuminated interiors.

All three received special treatment in the Lionel catalogs, in which their metal fast angle wheels, fully lighted interiors and authentic (although plastic) trucks were touted.

Information about participating in the Lionel Bonus Coupon Program (described in the February 2019 issue of *Classic Toy Trains*) was printed on the sides of the boxes used for the three cataloged passenger cars in 1974. Participating in the program was the only way to obtain another of the uncataloged Milwaukee Road Pullman cars, the No. 9511 *City of Minneapolis*.

The fifth add-on to the heavyweight passenger train made its debut as an uncataloged car in 1974. The No. 9506 combination car entered the cataloged lineup the next year and stayed through 1965. Next was the No. 9522 baggage car – uncataloged in 1975 and cataloged in 1976.


The No. 1387 Milwaukee Special, one of nine sets cataloged in 1973 by Model Products Corp. (a division of General Mills), was the very first O gauge passenger train of the modern era of production.

A seventh add-on model appeared in 1976: the uncataloged No. 9527 *President Franklin D. Roosevelt* campaign observation car. Then everything went quiet for a dozen years, until in 1988 Lionel introduced the No. 19003 heavyweight dining car as an uncataloged piece.

Value and significance

Greenberg's Lionel Trains Pocket Price Guide, 1901-2023 values the 1387 Milwaukee Special outfit at \$143 in excellent condition and \$285 in mint condition. Factor in the respective values of all the cataloged and uncataloged add-ons, and the amounts rise to \$441 and \$665.

Yet the true value of the Milwaukee Special lies in its significance as a trailblazing set of many firsts at a time when Lionel, then based in Mount Clemens, Mich., was working diligently to improve the quality of its product offerings and bolster the proverbial bottom line. That effort must have paid off well, because the company's overall sales increased markedly in 1973.



Eight additional cars were introduced between 1973 and 1988. The first three models, which initially were uncataloged items, joined the cataloged lineup in 1974 and remained through 1976.

THE LAYOUT SHE WAS DESTINED TO BUILD

Carey Tarkman, although a relative newcomer to the world of toy trains, has over the past 25 years dabbled in large scale and O gauge, but feels Standard gauge is her forte.

Carey Tarkman always knew she was a Standard gauger

STORY BY ROGER CARP 💿 Photos by Carey Tarkman

arey Tarkman, whose Standard and O gauge display we're proudly introducing, is what you might call an "old soul." The term has nothing to do with a person's chronological age or outlook on life. Forget how many candles are on Carey's birthday cake; her approach to the hobby and her attitude to life define young.

Still, this enthusiastic and talented modeler deserves to be called an old soul. Carey appreciates the classics. She sings along with Ella Fitzgerald and Rosemary Clooney, laughs at jokes told by Bob Hope and Jack Benny, and may even tear up hearing Bogart say, "Here's looking at you, kid," in *Casablanca*.

Someone like Carey was destined to embrace Standard gauge trains. The size, elegance, rich color, and heritage of the large locomotives and rolling stock Lionel and American Flyer cataloged in the prewar decades inevitably caught her attention. Once shown those classics, Carey began dreaming of developing layouts with them. To say she has succeeded is pretty much an understatement.

Getting ready

How does someone like Carey, who didn't come of age in the 1920s or '30s when Standard gauge dominated the world of toy trains, come to cherish them?

The transformative moment arrived in 1994, by which time Carey had an infant

daughter about to celebrate her very first Christmas. Somehow, perhaps in a gift brought by Santa Claus, the little girl ended up with a large scale train set.

As much as the 1-year-old was enamored of the large train, it was her mother – Carey – who was hypnotized by the sounds, lights, and magic. She immersed herself in modeling with large scale trains over the next decade before stumbling on her next life changer: the Polar Express outfit Lionel made in O gauge. The popular train set redirected her involvement.

Or at least it did until the day several years later, when Carey watched a video showing the Standard gauge layout belonging to television personality Tom Snyder. Repeated viewings caused a conversion experience. She realized those antique engines, freight and passenger cars, and accessories were right for her.

The right setting

An important factor in making Snyder's trains look so impressive was the setting. Standard gauge trains are best presented in rooms and amid furnishings reminiscent of the period when they were assembled. Not that prewar engines and cars don't look fabulous in a contemporary environment, but they somehow feel more at home when set up in the spacious living areas common before the war.

Fortunately for Carey, her days on the West Coast were coming to an end. With her spouse, whom she calls "Hubby Tom," a move to the middle of the country was completed. They chanced upon a grand house built in 1939. This pair of old souls sensed it would be perfect and made it ready to host Standard gauge displays – a simple tabletop layout on the main floor and an elaborate layout upstairs.



First things first

Carey, besides being an old soul, is a very practical one. She understood her budget wouldn't permit her to stock her shelves and tracks with original Standard gauge models. But the high quality of the reproductions made by Lionel and MTH Electric Trains more than compensated.

There was something satisfying, Carey believed, about owning updated versions of the trains she prized. Their paint was pristine, and their motors were better and more dependable. And they were no less dazzling than their ancestors.

Up first in 2016 went a $5\frac{1}{2} \ge 10$ -foot table. It stood 42 inches above the polished wood floors. Carey laid a $4 \ge 8$ -foot sheet

Circus performers prepare for opening night on the Standard and O gauge display Carey built on the upper floor of her home. Her appreciation of prewar toy trains inspired the setup.

of $\frac{3}{4}$ -inch-thick birch plywood on top of 2 x 4 framing and 4 x 4 legs. She edged the platform with 6-inch mahogany planks.


The basic loop on the tabletop consisted of sections of Standard gauge track manufactured and sold by USA Track. Tom screwed them into the wood.

Connecting an MTH No. Z-4000 transformer sufficed for Carey to get a train up and running. As for the scenery, the plan remained to adopt a simple look enhanced by toys made in prewar days by J. Chein & Co. A Ferris wheel from that toy maker represented an amusement park, while a windup cathedral anchored a wedding scene. Repainted vintage and new Barclay figures populated the different areas.

Climb the staircase

The Standard gauge railroad on the main floor serves as a showcase for Carey and Tom. It enables them to present their finest acquisitions and to introduce Standard gauge trains to friends who may not ever have heard of them. Once those folks are suitably in awe of the big and beautiful engines and cars, they're invited to climb the stairs to the upper floor to see more.

Carey imagines similar scenes took place in the homes of wealthy families





A simpler yet no less entertaining Standard gauge layout greets visitors on the primary level of the Tarkman residence. The wedding scene outside the collectible J. Chein & Co. windup cathedral reminds Carey and Tom of the day they were married.

almost a century ago. Relatives might gaze initially at the Standard gauge display set up by the youngest child, only to keep walking to the upstairs bedroom where the first son kept his larger layout.

As Carey explains, "Our upstairs layout has its own room." She points out the toy

train catalog art serving as "wallpaper" on the walls." Depictions of classic Lionel accessories capture attention, as you see the Nos. 300 Hellgate bridge, 444 roundhouse sections, and 840 power station.

Then you can admire the main event, the display consisting of two adjoining

tables. The front one measures 7 x 9 feet; connected to it from behind is a table measuring 6 x 13 feet. Adding them up gives Carey a model railroad 15 x 20 feet.

Carey's method of forming benchwork duplicated what she had done downstairs. The same brand of Standard gauge track was used. Where she thought an O gauge line would complement the display, she opted for sections of Lionel FasTrack.

Conventional control was the rule upstairs, with a Lionel No. CW80 and an MTH Z-4000 providing current to the rails. A few postwar power supplies from Lionel, notably KW, SW, and ZW transformers, handle the buildings and lights.

Circus and mountain

When layout builders operating modern O or S gauge trains talk about scenery, they typically have in mind making hills, forests, and ponds. When their peers concentrating on Standard gauge trains talk about scenery, they have in mind locating and wiring structures, light towers, and signals.

The elements needed to give life to a display featuring prewar models differ from the norm. They demand different skills and artistry from the builder. He or she must figure out how to balance the color, size, and purpose of the various



TRAINS.COM MEMBER VIDEO GO TO TRAINS.COM/CTT/VIDEOS

AT A GLANCE

Carey Tarkman's Standard and O gauge layout

Dimensions: 15 x 20 feet

Track and switches: Standard gauge USA Track (diameters range from 42" to 57"); O gauge Lionel FasTrack (36" diameter)

Motive power: American Flyer, Lionel, MTH

Rolling stock: American Flyer, Lionel, MTH

Controls: Lionel types CW80, KW, SW, ZW and MTH no. Z-4000 transformers

Accessories: American Flyer, LGB, Lionel, Marx, MTH, Wings of Texaco

Structures: Acuity, American Flyer, Chein, Department 56, Grandma Wild's, Harry London, Hornby, Lionel, Marx, MTH, Pride Lines, Silver Crane

items to create any number of memorable and pleasing scenes.

Carey has mastered the talents essential for a Standard gauge display both fascinating and entertaining. Perhaps the finest example of her work is the three-ring circus playing host to an MTH reproduction of the famous circus set marketed by Ives in the 1920s. She has arranged vivid backdrops, animals, a tightrope walker, acrobats, billboards, and spectators.

Fans of circuses and the trains serving them should not miss the two custom cars Don Kelly made for Carey. He reworked two Lionel prewar cars and modified them with eye-catching circus markings.

Carey fashioned the towering Majestic Mountain after a large landform pictured in the American Flyer catalog for 1929. The mountain started with a wood box as the base to which she added chicken wire stuffed with brown paper. She made a hard shell by covering it with papier-mache and light drywall compound.

Carey enjoys talking about how she made Majestic Mountain on the table in the breakfast room. She colored the tough exterior with Folk Art acrylic paints before sealing the colors. When her masterpiece was ready, she carefully carried it upstairs and incorporated it into the railroad.



Figures crowd by the original Lionel Nos. 124 station and 155 station platform. The Stephen Girard apple green passenger express hightails it out of the city.



Under the shadow of a reproduction of a Dorfan crane, a Lionel passenger train headed by a No. 381E electric-profile locomotive painted pea green can be seen pulling State Set cars past the Lionel Nos. 444 roundhouse sections and 200 turntable.

Plenty to love

Carey confesses that she could easily talk for hours about vignettes on the upstairs layout and the details Tom and she either made or bought and then placed thoughtfully. Figures particularly intrigue them, and there can never be enough of the painted travelers, laborers, residents, and animals. Also high on their list of items giving personality to the display are the billboards they have created.

Everyone should notice the black-andwhite marble pieces in the corners of the stained tables. "They are perfect," Carey says with a laugh, "for setting down your art-deco-era cocktail when enjoying the art-deco trains we're running."

Getting serious for a minute or two as we wrap up our conversation, Carey expresses her gratitude to Tom, their friends, and the toy train enthusiasts who encouraged her every step of the way. Thanks to them, she says, "I have designed and built layouts hearkening back to a special time in the past." The prewar era has beckoned Carey, offering inspiration for how she enjoys life, spends her leisure, and shares her artistic talents.

Marx eight-wheel lithographed diesels

These colorful O gauge beauties mirrored real railroading

STORY AND PHOTOS BY ROBERT WENDT

long with the popular four-wheel Fairbanks Morse diesel locomotives of the mid-1950s, Louis Marx & Co. produced three types of eight-wheel lithographed metal diesels between 1950 and the mid-1960s. Beautifully decorated engines, those O gauge diesels should be viewed as toy trains rather than scale model trains. Faithfulness to prototype in appearance was not a factor in their creation.

As interest in diesel locomotives rapidly increased in the late 1950s, Marx answered by further expanding its diesel offering with five more locomotive types made with injection-molded plastic bodies. They included four- and eight-wheel versions in a range of railways and color schemes. Production of the plastic diesels continued until the mid-1970s, and they were among the last O gauge trains the firm made.

The prototypes

Let's start with the FA. It was a B-B diesel freight locomotive built between 1946 and

'59 through a partnership between the American Locomotive Co. (Alco) and General Electric, both of which were located in Schenectady, N.Y. There were cab-equipped (A unit) FAs and cabless booster (B unit) FB models. The partnership also developed a dual passengerfreight version, designated the FPA/FPB. It came equipped with a steam generator for heating passenger cars.

The first FA-2 diesel locomotives were delivered in 1950 to the Baltimore & Ohio. By that time, unfortunately, cab units were being surpassed on the market by road switchers due to the greater versatility of the latter. Domestic production of the FA lineup came to an end in 1956.

A second notable diesel prototype influencing Marx was the FT, which was produced by the Electro-Motive Division of General Motors between 1939 and '45. It was the first model in EMD's highly successful F-unit series of freight diesels and, as such, turned out to be the engine that convinced officers of many American railroads the diesel-electric freight locomotive was the future.

Regarding the name, the "F" stood for "Fourteen Hundred" horsepower (in actuality, the FT generated 1,350 hp) and the "T" stood for Twin (the locomotives typically came as a two-unit set). Altogether, EMD assembled 555 cab-equipped A units and 541 cabless booster B units.

The first units EMD built in December 1940 and January 1941 were destined for the Atchison, Topeka & Santa Fe. The 155 A units were initially geared for freight service and so came painted in the Santa Fe's blue-and-yellow freight colors. Some units later were regeared for passenger service and therefore were painted in the railroad's red-and-silver warbonnet scheme.

Marx models

Marx's No. 21, the company's first eightwheel diesel model fabricated out of litho-

Fans of the O gauge trains capably developed by Louis Marx & Co. in the 1950s prized the Nos. 21 Santa Fe EMD FT, 6000 Southern Pacific Alco FA, and 62 Baltimore & Ohio FA diesel locomotives.





graphed sheet metal, started production in 1950 and ended in 1954. The shape of the body and its four side portholes suggested it was Marx's interpretation of an FT A unit. The model's truck side frames simulated a six-wheel truck, which was used exclusively on EMD passenger diesels.

As Eric Beheim observes in the May-June 2022 issue of *Classic Toy Trains*, the 21 came only in the Santa Fe red-andsilver warbonnet scheme. The timing of its release suggested Marx was trying to compete against Lionel's Santa Fe F3s.

The next O gauge lithographed eightwheel diesel manufactured by Marx was Southern Pacific No. 6000, which made its debut in 1952. The shortness of the body and the shape of the nose combined to suggest it was the company's interpretation of an Alco FA diesel A unit.

Truth be told, however, nothing else about the 6000 reflected the characteristics of an FA. In fact, Eric Matzke, the author of the second volume of *Greenberg's Guide to Marx Trains*, referred to it as an EMD F3, even though that comparison is no more accurate than it is to an Alco FA.

Marx offered the 6000 in two similar color schemes. The more common one used orange and silver; less often seen were orange units with off-white being substituted for silver.

Timing suggested Marx aimed to compete with Lionel's FAs (Union Pacific, then Erie and Rock Island). Production of the 6000 ended in 1954, when the switch to plastic bodies began. Also brand new in 1952 was the No. 62 Baltimore & Ohio. The diesel, identical except in paint with the 6000, was produced through 1954 and again in 1958 and 1967. Its production overlapped the conversion to plastic bodies at Marx. But it couldn't be confirmed whether later runs were made with newly lithographed bodies or if they depended on leftover stock in the warehouse.

Miscellaneous details

Collectors and operators find plenty to appreciate about the Marx Alco and EMD diesels. Even if you're more interested in the trains from other manufacturers, keep these points in mind:

First of all, A units represented the only type of body Marx ever made – powered and non-powered.

Second, the power truck for the FT was newly designed for that application and shared relatively few parts with other Marx motor units. There were thick geared flanges on the power wheels.

Third, the FT and FA locomotives were prone to losing their horns– a serious flaw in the design of the cab units. Even models given plenty of tender, loving care could end up with their horns breaking off or falling out. Fortunately for Marx fans, reproductions are readily available from parts dealers.

Fourth, the 62 and 6000 FA diesels utilized a standard four-wheel power unit (single- as well as double-reduction gear versions. Most of the motors had a singleIn addition to the three great lithographed diesels Louis Marx & Co. used to lead freight and passenger sets, the toy maker put out equally eye-catching cabooses lettered for the same popular railroads.

reduction gear with a thick-geared flange that limits them to O gauge layouts with Marx or similar switches.

Fifth, the powered wheels varied from steam-type box spoke to a solid disk. The non-powered trucks used a wheelset that was identical to those on Marx's fourwheel cars.

Sixth, those motor units had a bracket spot welded to their side plate so they could be connected to the body at the roof. Such units resembled their prewar predecessors used on Marx M-10000 locomotives and could be used to replace missing or inoperable prewar motor units.

Sets and cabooses

While Marx occasionally offered its various diesel locomotives for individual sale, most of them entered the toy train market as the motive power of a freight or passenger set. To be precise, all three – Baltimore & Ohio, Santa Fe, and Southern Pacific – diesels led a number of freight sets.

Meanwhile, the FT diesel locomotive headed several Marx passenger sets, as well as some sets with both freight and passenger cars. The sets often included unpowered units and either three or four lithographed 7-inch metal cars in FA sets and ³/₁₆-inch scale freight or passenger cars with large trucks in FT sets. BY PAUL ULLRICH

Build an inexpensive lift span

Lionel Short Extension Bridges and some scrap lumber help bridge the gap

I NEEDED A 40-INCH LIFT

BRIDGE to span the two sections of my U-shaped O gauge layout, and I didn't want to spend a lot of money on it. I bought four Lionel Short Extension Bridges (No. 62716) at a local train show for about \$10 apiece. They are 10 inches each, the exact combined length I needed.

I was also after a base for the bridge strong enough to carry the weight of my heavier engines without bending. The previous owner of my house used pine tongue-and-groove panels and had left behind a few spare boards. One board gave me the strength, and it was so thin that it was barely noticeable.

I used a spare 36-inch length of Gar-Graves flextrack and added a 6-inch piece. The extra 2 inches were needed to fasten the tracks at the end of the bridge. I then removed the pins at the end and enlarged the hollow rails slightly so they would fit snugly over tubular track pins, yet be easy enough to disconnect when I wanted to get between the two sections of my layout to reach the controls.

I fastened track to the wood base using ³/₄" screws, taking special care to drill holes through the ties to prevent them from splitting. The bridge bases were too thick to lay the track perfectly flat, so I cut the floor stringers of each one to allow the Paul needed a movable way to bridge the gap between two sections of his layout. Some inexpensive Lionel Short Extension Bridges, a pine board, and some track fit the bil.

track to go through them instead of over. The pieces of the Lionel Short Extension Bridges all snap together. Then I used a hot glue gun to fasten the bridge bases to the wood.

I used GarGraves lockons for the electrical connections. Next, I drilled holes in my layout and fed the wires through them.

I used several small pieces of scrap lumber to create a hinged base at the other end. For extra strength, I used corner braces to fasten them to the plywood base of my layout.

As there was a switch at this end of the layout, I had to round off some of the pieces to provide clearance for the trains. I used small squares of scrap lumber to make a support for the bridge when it was upright. I painted them gray to make them look like concrete.

The total cost, including the track and the hardware, came to about \$50.



Paul used scrap wood blocks painted concrete gray to attach the board part of the bridge to the layout. A couple more make the bridge stand.



The floor stringers prevented the track from laying flat so Paul cut and removed them. Then he attached the bridges with hot glue.

With the bridge in its upright position, operators can enter the layout. The span closes easily by hand.

LIONEL'S SUBBAARABARABARA RISETOTHE SURFACE

LIONEI

old War tensions began to intrude on Lionelville in the manufacturer's cataloged line for 1958. A new accessory could launch a rocket, and two entry-level sets hauled military hardware lettered for the U.S. Marine Corps. More armaments appeared a year later in the form of intermediate-range missiles hurled aloft from a launching platform or a flatcar and a diesel that fired short-range missiles.

Submarines joined Lionel's growing arsenal in 1960. Designers at the toy train company were paying close attention to the news as they looked carefully at the small nuclear-powered submarines actually being introduced. Understanding what was happening in the country at the time enables hobbyists to better appreciate the new entries in the Lionel line while expanding their interest in collecting the models.

What Lionel offered

First, let's summarize exactly what Lionel offered young sailors in its burgeoning fleet of O gauge submarines in 1960. The toy train manufacturer cataloged four items priced differently, although in every case the sub was the same unpainted gray plastic model with black heat-stamped lettering (U.S. NAVY and "3830"). Interestingly, the sub was mistakenly shown in the consumer catalog for 1960 as black with white lettering.

• Number 3830: An 11" long blue flatcar carried a fully assembled sub powered by a rubber band. When lifted off the car, the sub could be operated in water. The 3830, priced at \$8.95, was a set component (Super O No. 2553WS).

• Number 3820: An 11" long olive drab flatcar carried the same sub. The 3820 appeared only as a part of the No. 1805 Land-Sea-and-Air Gift Pack.

• Number 3330: An 11" long flatcar carried an unassembled sub that, once put together, could be operated in water. The 3330,

Lionel cataloged different flatcars loaded with operating as well as non-operating submarines between 1960 and '63. The No. 3830 was used as a separate-sale item and a component of a few outfits, including Super O set No. 2572 in 1961.

a separate-sale item priced at \$7.95), was also a component of one outfit (Super O No. 2547WS).

• Number 6830: An 11" long flatcar carried a fully assembled sub that didn't operate. Priced at \$5.95, it was also an outfit component (O-27 No. 1633).

Operating submarines were available in kit form as No. 3330-100 for \$3.95 each.

The choice of catalog numbers in the 3000 series was curious, if only because that group of models typically featured action generated by track voltage or a remote controller. Yet with the submarine transporters, only the load operated, not the flatcar; also, the sub's action was not electrically powered.

Subs in the news

For Lionel to announce miniature subs as its latest flatcar load made good sense from a marketing standpoint. Nuclear-powered submarines developed by the U.S. Navy were in the news then. Unlike diesel-powered subs that had to surface frequently to recharge their batteries, a nuclear sub could remain completely submerged for weeks. The USS *Nautilus*, the world's first operational nuclear sub, made international headlines in 1958, when it demonstrated its potential by becoming the first oceangoing vessel to cross the earth's geographic north pole.

The accomplishments of other American nuclear submarines,

STORY BY JOSEPH LECHNER AND CHRIS PALMER Photos by Jim Forbes





Be the date of the Machine area them the Machine and the Machine area the Machine and the M

outhern

Dacific

10 10 10

Toy train designers based the Lionel model after the *Cetacean*, the first privately owned civilian sub. The Southern Pacific moved it from Los Angeles to New Orleans.

along with the release of *Run Silent, Run Deep*, a motion picture dramatizing life aboard a World War II-era sub, thrilled Americans of all ages. No wonder hundreds of thousands of youngsters kept busy assembling plastic models of submarines or playing with battery-powered toy subs in swimming pools and bathtubs.

BOSTON and MAINE

With all the publicity accorded to America's undersea defenses in the late 1950s, Lionel had good reason to add a submarine to its growing line of military and space items.

Which sub?

Perhaps the biggest challenge facing the designers supervised by Lionel's chief engineer Joseph Bonanno was deciding which fullsize sub could best be replicated as a successful flatcar load. They knew an actual nuclear sub could hardly be scaled down to create a plausible load for a three-rail freight train. An O scale model of the USS *Nautilus* would measure more than 6 feet in length.

Fortunately for Lionel, another kind of submarine had earned publicity in the 1950s. The *Cetacean* (named after the taxonomic

order that included whales, dolphins, and porpoises) was the first privately owned, civilian submarine.

Edmund Martine had developed the *Cetacean* over a threeyear period at a cost of approximately \$200,000. Designed for underwater photography, the vessel had 8-inch-thick glass viewports on its nose, sides, and bottom and carried a dozen 600-watt flood lamps to illuminate its surroundings. The double hull, fabricated out of $\%_{16}$ " thick steel plate, could withstand the pressure at ocean depths of five miles.

Launched at Los Angeles in September 1955 and christened two months later, the *Cetacean*, it was noted in the December 1955 issue of *Popular Mechanics* magazine, was 41 feet long (as opposed to the 320-foot USS *Nautilus*) and 10½ feet wide. Weighing 50 tons, the *Cetacean* could easily be transported on a standard 50-foot flatcar. And it was – as shown by a 1960 advertisement placed by the Southern Pacific in *Trains* magazine (reprinted on the preceding page).

Martine, eager to explore the crystal-clear waters off the coast of Florida, arranged for the *Cetacean* to be hoisted aboard a 50-foot flatcar in November of 1958 for a 2,700-mile transcontinental ride. The Southern Pacific handled the submarine from Los Angeles to New Orleans, where an unspecified railroad took over. An article in the *Miami Herald* reported the arrival of the novel miniature sub on November 17.

Inspiring Lionel

After studying the appearance of the *Cetacean*, we conclude that Lionel patterned its 3830 submarine after it. Our principal reason for doing so relates to the dimensions of the sub. The model's $9\frac{1}{4}$ " length and $2\frac{5}{16}$ " height over the escape hatch are only slightly smaller than true O scale.

Admittedly, Lionel's talented designers did take a few liberties with their toy sub. First, the *Cetacean* had a series of nine semicircular openings beneath the conning tower that supported the observation deck. The Lionel model has eight.

Second, Lionel gave its sub a sleek nose cone, unlike the stubby, rounded one on the actual miniature sub.

Third, Lionel omitted handrails, floodlights, and other details that would have given away the craft's true size.

Fourth, Lionel didn't replicate the *Cetacean*'s prominent "feet." Don't worry too much about that omission. In defense of the toy train maker, we should remember that in an emergency the fullsize submarine could jettison those feet.

SUBMARINE BASE, TOO

While virtually all collectors and operators of Lionel trains from the postwar era are familiar with the miniature submarines, many of them may not know about a related and scarce accessory: the No. 910-1 Navy Yard Cardboard Display, also known as the atomic submarine base. This highly desirable cardboard item came in nine promotional outfits introduced between 1960 and '64.

The 910-1 Navy Yard Cardboard Display consists of sheets of die-cut cardboard designed to be folded and assembled to form a platform sturdy enough to support a loop of O-27 track. A three-story command post stood next to a lagoon in which were anchored three "submarines." The train in those uncataloged sets passed under a loading shed on the command building and through a truss bridge spanning the lagoon's inlet.

According to John W. Schmid, the author of *Authoritative Guide to Lionel Promotional Outfits*, 1960-1969 (Project Roar Publishing, 2007), approximately 6,500 examples of the submarine base were produced to use in the same quantity of train sets. Needless to say, few of the fragile accessories have survived.

Fifth, Lionel lettered its subs U. S. NAVY in keeping with its other space-age toys that clearly represented a military purpose. An illustration on the 3330-100 package leaves no doubt that Lionel intended to capitalize on the recent achievement of the USS *Nautilus*: the artwork depicts a Navy submarine diving beneath an arctic ice cap, inhabited by polar bears, with Northern Lights illuminating the night sky.

Not for the last time – and not for the first time – engineers at Lionel aimed to present to customers miniature versions of machines and equipment, railroad locomotives, and rolling stock that were new and fascinating.

The authors wish to express their gratitude to Timothy Radcliffe, director of Thorne Library at Mount Vernon Nazarene University, for his assistance.

Besides various ready-to use versions, Lionel offered its submarine as an easily assembled kit available with a flatcar (No. 3330) or by itself (No. 3330-100).



HANDCRAFTED PREBUILT & PRELIT ORIGINAL WORKS OF O GAUGE ART!



PARKING GARAGE O (279-4392)



FURY MOTORS O (275-9025) | HO (275-9026)



NUCLEAR POWER FACILITY O (279-4433)



SINCLAIR GARAGE O (275-9044)



ONE POLICE PLAZA O (279-4435)



GRANDPA JACK'S HOBBY SHOP O (275-0616) | HO (275-0617)



AMERICAN MATERIALS #2 O/HO/S (279-4425)



TAMPA TOWERS O (279-4432)



CRIPPLE CREEK WATER TOWER O (279-5924) | HO (279-5878)

C. C. A. S. PTY AUS

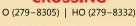


CRIPPLE CREEK GENERAL STORE O (279-8306) | HO (279-8333)





CRIPPLE CREEK CROSSING





ARBY'S® RESTAURANT O (279-6149) | HO (279-6919)



ROCKET DINER

O (279-8322) | HO (279-8309)

FEDEX® FREIGHT BUILDING O (279-6395) | HO (279-6324)



COUNTY HOTEL O (279-4427) | HO (279-5142)



NATIONAL **POWER & LIGHT** O (279-4844) | HO (279-5021)



SACRED HEART HOSPITAL O (279-8283)



BREWERY O (279-4493) | HO (279-5143)

AMERICAN

MATERIALS #1

O (279-4434) | HO (279-5043)



WAR OF THE WORLDS O (279-8287)



SCHNEIDER FREIGHT BUILDING O (279-5098)



O (279-5518) | HO (279-5877)



TIDE[®] SOAP

FACTORY

GAMER & THRONES O (279-4428) | HO (279-5141)



HALLS OF HANDSOME O (279-8488)



TRINITY CHURCH O (279-6151) | HO (279-6362)



CRIPPLE CREEK TRACTOR REPAIR O (279-8487)





METROPOLIS

AMTRAK STATION O (279-4523)

WITH THE CTT STAFF



Lionel's rocket booster set

One of the company's largest-ever O gauge outfits models a real train

s an aerospace engineer formerly employed by NASA, this set hit home! I knew the second I saw it advertised in the Lionel 2022 Volume 1 catalog that I had to have Lionel's Union Pacific Rocket Booster Train!

A soon as I opened the brown cardboard shipping carton and saw the unique colorful box with an image of the rocket booster train going across it, I knew I was in for an unforgettable experience.

After soaking in the colorful artwork, I opened it and was greeted by a plethora of orange and blue Lionel boxes.

This is easily one of the largest sets ever offered by Lionel. Included are six idler boxcars, five heavy-duty flatcars with loads and protective covers, and a 21" sleeping car. Powering the consist is a Union Pacific ES44AC locomotive.

A word of caution: you will need plenty of space to unbox the contents of this set. There are a total of 13 boxes inside the large one itself!

Making my way through the unboxing process I opened the six standard O gauge boxcars first. One of them features special clearance bars mounted on it. These serve to make sure the flatcars with the booster segments have adequate clearance along the train's journey.

Be sure to check your layout for any tight areas such as low clearances and tunnels. If you don't find the trouble spots beforehand, the clearance bars will, just as on the prototype. The remainder of the idler cars are there for braking and weight distribution.

Now for the good stuff, time to unbox the five flatcars with the booster segments. The protective covers for each part are easily removed by simply lifting them off; the top of each cover is hinged to accommodate this process.

Removing the covers reveals the different sections to the rocket, the most notable of which is the flatcar that holds the engine nozzle and the nosecone.

After admiring the details of the entire set, I made it my mission to put the rocket together. Each section is held in place with rings and screws.

I carefully unscrewed each clamp from the bottom of the flatcars and removed



Clockwise from top left, the articulated flatcars feature covers over each of the sections of the booster rocket. The racks holding the sections, including the nosecone and engine bell, are mounted to the flatcars with screws. They can be assembled into a good-sized rocket booster.

each booster section and started assembly. Quickly I realized the booster was much bigger than I had imagined. It was at this point I knew I had to get the expansion pack which consists of five additional flatcars and loads (enough to build another rocket booster) and six idler boxcars.

After taking the booster apart and reinstalling each section onto the flatcars, it was finally time to get this set on the layout. What makes this set enjoyable is you can either run the set with the protective covers on the flatcars or remove them to show off the rocket booster segments.

The ES44AC that's included with the set sounds great and is a welcome addition to the modern power on my roster, but I decided to spice things up a bit and grabbed my Lionel Legacy Union Pacific Veranda Turbine. Running the set with it isn't prototypical but it sure looks good!

The prototype rocket booster train is designed to carry the NASA's SLS rocket over a 2,800-mile journey from the manufacturing facility in Utah to Florida's Space Coast. Each booster consists of five individual segments weighing 180 tons each. A planning team from each railroad the train travels over determines the best route and accounts for any obstructions.

Lionel's Union Pacific Rocket Booster Train will go down as one of the most outof-this-world O gauge sets ever made. They are selling out fast, and the prices will be sure to skyrocket. – *Ben Laremont, Youtube: @Bens_Trains_*

O Gauge Union Pacific Rocket Booster Train by Lionel

Stock No: 2222020

Price: \$1,699.99


Features: Locomotive can be run in Legacy, TrainMaster Command Control, or conventional mode with a standard transformer; Bluetooth control to operate with Universal Remote or Lion-Chief App; rocket section loads on each flatcar can be removed and assembled into 30" tall scale booster model.

Website: Lionel.com

WITH THE CTT STAFF

Figures are mounted in the doorway. Sound control switches are underneath (right).

Hoppin' a train to anywhere



Lionel's Hobo Sounds Boxcar has a vagabond spirit

t's time to go riding the rails with the Lionel Hobo Sounds Boxcar. Initially offered in the Lionel 2021 Volume II catalog, it was confined to half of page 47. Perhaps uncertain of how the product would be received, the manufacturer only offered it in Erie and Rock Island liveries.

The design is simple: a detailed 40-foot, steam-era boxcar with a door ajar and two traveling vagabonds seated inside. The MSRP for this release is \$189.99.

While the car is stationary, the sound emitted mimics a "hobo camp." "Freight

The Hobo Sounds Boxcar from Lionel

Stock No. 2796130 (Erie) Price: \$189.99

Other roadnames: Rock Island (No. 226020).

Website: Lionel.com

sounds" take over while the car is in motion, like we've heard on previous sound boxcar releases.

Hobo camp sounds include harmonica playing and silly dialogue between the two characters on board. The chatter seems to be similar to the sound files from the kitchen cars a few catalogs ago. When you listen closely you can also hear the sounds of birds chirping in the background, a nice addition for any layout scene.

The cars are advertised as coming with two pewter figures, die-cast trucks, and operating couplers. The figures on the models are plastic. One of the selling features of these cars is their 11¼-inch length and ability to navigate O-31 curves.

The boxcars arrived in the fourth quarter of 2022 and have been well received by modelers. Lionel seems to be leaning toward putting more sound effects in its rolling stock. These fall into their freight sounds lineup just after the basic boxcars from previous years and before the Vision Line offerings. The latter have ElectroCouplers and controlled loading-unloading sequences triggered by the Cab 2 remote.

The car has a pick-up roller on each truck, an off-center speaker, and add on details including a brake wheel and chain, ladders, and roof details.

The underside of the car is detailed and there are two switches. "Min/Max" increases or decreases the sounds, and there's a Sound On/Off switch in case you just want silent operation. Due to the weight of the speaker, this car comes in at 17.2 ounces and tracks nicely.

If you're interested in picking up one of these cars up but your local hobby shop is sold out, Lionel has already announced more roadnames in its Volume II 2022 catalog. These include Cotton Belt (No.: 2326230), Frisco (No. 2326240), Ann Arbor (No. 2326250), and Western Railway of Alabama (No. 2326260). The MSRP has gone up to \$209.99 and they are advertised with plastic, not pewter figures. – Chris Montagna, YouTube: @Chriss TrainsandThings





Become a Trains.com Unlimited member to unlock access to the best modeling and railfanning videos on Trains.com Video. Get premium content including exclusive videos, series, layout visits, behind-the-scenes events and tours, webcams, how-tos, expert tips, and Q&As with the editors.

The all-new Trains.com Video provides easy navigation and user experience features like closed captioning, variable speed playback, and picture-in-picture. Access our library of over 3,300 videos with new content added each month.

Start your Trains.com Unlimited 30-day free trial and start watching today! Visit us online at: trains.com/membership

*After 30-day free trial, Trains.com Unlimited membership is just \$6.99/month, billed annually in one installment of \$83.88.

THE BEST IN MODELING & RAILROADS • ALL IN ONE STOP!















54 Classic Toy Trains • MAY/JUNE 2023

CLASSIFIED ADVERTISING

This section is open to anyone who wants to sell or buy toy trains merchandise. CLASSIC TOY TRAINS reserves the right to edit undesirable copy or to refuse listing.

Word Rate per issue: 1 insertion = \$1.06 per word, 3 insertions = \$1.00 per word, 6 insertions = 92¢ per word. \$35 minimum order per issue. Payment must accompany the ad. To receive the discount you must order and prepay for all ads at one time. Count all initials, single numbers, groups of numbers (i.e. 4-6-4 or K4's), names, address number, street number each as one word. Example: R. Meister, 400 E Depot Ave., Waukesha, WI 53187 would count as 8 words.

Events Rate: \$45 per issue (55 word maximum). Ads will contain the following information about the event: state, city, sponsoring organization and name of event, meet, auction or show, dates, location, times, admission fee, name and/or telephone number and/or email of person to

Events

CA, SACRAMENTO: Sac-Sierra TCA. Scottish Rite Masonic Center, 6151 H Street, Sacramento, CA 95819. Saturday, May 27, 2023, 10:00am-3:00pm. Admission \$(10.00, children 12 and under free. 160+ tables of trains for sale, free parking, operating layouts, food. Free train set drawing for 17 and under. Contact: Bryan Stanton at brsta@comcast.net

CT, ANSONIA: Classic Shows, LLC will hold a Train and Toy Show on Sunday, May 7, 2023, from 9:00am-2:00pm at Warsaw Park, 119 Pulaski Hwy (Route 243), Ansonia, CT 06401. Admission \$6.00, children 15 and under are free with an adult. For information, please call 203-926-1327 or go to: www.ClassicShowsLLC.com

FL, MELBOURNE: The Melbourne Train and Toy Show. Azan Shrine Center, 1591 West Eau Gallie Blvd, Melbourne, FL 32935. Saturday, June 3, 2023, 9am-2pm. Admission: \$5, kids under 10 FREE. Vendor tables \$25 each or 3 or more \$20 each. Join us for trains, toys, and funl Lunch/snacks available. For more information: SchultzSpaceCoastTrains@aol.com or 321-805-1963

FL, OCALA: Lions Tri-Annual Train Show. First Christian Church, 1908 E. Fort King St., Ocala, FL 34471. Saturday, June 10, 2023, and November 4, 2023, 9:00am-2:00pm. Model trains, accessories, detail parts, toys. Adults \$5.00, 12 and under free w/adult. Bring two canned goods and receive \$1.00 off admission. Food/snacks available. Information: Bob 352-694-6381 or 813-203-3216

FL, TALLAHASSEE: 32nd Annual Tallahassee Model Railroad Show and Sale! 2-DAYS! June 24-25, 2023. Saturday, 9:00am-5:00pm & Sunday, 9:00am-4:00pm. Leon County Fair Grounds, 441 Paul Russell Rd., Bldg. 2 & 4. Admission: Adults/Children 13 & over, \$10 BOTH DAYS! Scouts in uniform/children 12 & under FREE! SCALES Z-G! FOOD! Contact: Andy Zimmerman, 850-524-4399. Email: GNTrainman@comcast.net

IL, GALESBURG: 2023 Galesburg Train Show. June 24-25. Saturday 10am-4pm, Sunday 10am-2pm. Knox College, T. Fleming Fieldhouse, 199 East Knox Street. Admission \$5, under 12 free. 400 tables of model trains, books, videos, t-shirts, memorabilia. 80+ vendors and exhibitors. Operating layouts. Tables: \$30 each. Refreshments available. Handicap accessible. Show Directors: Greg Norris 309-335-2634, John Manderscheid 563-349-0134

KS, HUTCHINSON: Kansas Central Model Railroaders, Center of the Nation Model Railroad Expo. Kansas State Fairgrounds, Pride of Kansas Building, 2000 N Poplar, Hutchinson, KS 67502. June 3-4, 2023. Saturday 9am-5pm, Sunday 10am-3pm. Admission \$8.00, under 13 free w/adult. 1254 vendor tables & numerous operating layouts. 25,800 sq.ft. of fun! Free parking (handicap accessible). Info: www.kansascentralmodelrailroaders.org contact for information. Name, daytime telephone number and street address of the person providing the information is also required but need not be included in the ad. Unless otherwise requested, ads will be published in the issue month that the event occurs in. Additional months are available at the \$45 per issue fee. Please specify issue date(s).

All copy is set in standard 6 point type. First several words only set in bold face. If possible, ads should be sent typewritten and categorized to ensure accuracy.

For CTT's private records, please furnish a telephone number and when using a P.O. Box in your ad, a street address.

SEND YOUR ADS TO: Classic Toy Trains — Classified Advertising 21027 Crossroads Circle, P.O. Box 1612 Waukesha, WI 53187-1612 888 558-1544 Ext. 551 Fax: 262-796-0126 E-mail: classads@kalmbach.com

NJ, BRICK: ECTP and Collectibles LLC presents The Brick Train Show. Elks Lodge, 2491 Hooper Avenue, Brick, NJ 08723. Sunday, May 21, 2023, 9:00am-2:00pm. Admission: \$7.00; under 12 free with adult. John LaLima 732-845-5966. Go to www.eastcoasttrainparts.com and click on The Brick Show.

NY, DUNKIRK: TCA Upstate NY Chapter Toy Train Show. Dunkirk Fairgrounds, 1089 Central Ave., Dunkirk, NY 14048. Saturday, May 13, 2023. TCA Members: 8:30am. General Public: 9:00am-3:30pm. Admission: Chapter Members, free. General Public, \$5.00, children 12-17, \$3.00, under 12 free w/ paid adult. Tables are \$20, for reservations email: tcaupstatechapter@gmail.com. Mike: 716-913-4195 or Dave: 716-208-5842

TN, JOHNSON CITY: BIG TRAIN SHOW, June 2-3, 2023. Host: George L. Carter Railroad Museum. 330+ tables, 64,000 sq.ft. All scales, operating layouts, vendors, memorabilia, books, food. ETSU "Mini-Dome" Noon-6pm Friday, 10am-4pm Saturday. Admission: S8 per day, under 12 Free. Free covered parking. Contact Roger Teinert 423-791-4937 or www.etsu.edu/railroad

TX, AUSTIN: Austin Train Show. Over 25,000 sq.ft. of railroading fun for the whole family! Palmer Events Center, 900 Barton Springs Road, Austin, TX. May 6-7, 2023. Saturday 10am-Spm, Sunday 10am-4pm. Admission: \$8 online, \$10 at the door (includes both days), 12 and under FREE w/adult. Vendors, model/Lego railroads, tour, clinics. For more information visit: austintrainshow.org

All listed events were confirmed as active at the time of press. Please contact event sponsor for current status of the event.

S Gauge For Sale

AF TRAINS, PARTS, ACCESSORIES. Visit www.trainsmore.com or send \$4.00 for printed catalog to Trains & More, P.O. Box 1751, Manchester, CT 06045-1751.

MASSIVE LIST OF GILBERT AND LIONEL AMERICAN FLYER: Updated daily. Original boxed sets, engines, cars, accessories, rare paper, catalogs and more, including boxed Plasticville, American Flyer and Plasticville parts. Buying all Flyer. Send \$4.25 postage, Judy Hajash, PO Box 5, Augusta, WV 26704-0005. 304-359-2194.

O Gauge For Sale

LIONEL "SUPER O" TRACKAGE: All Super O BOUGHT & SOLD. Long time reliable supplier. Contact Mike at: hspanier@aol.com or call 708-845-0937

LIONEL MARX PLASTICVILLE: Big list of boxed sets, engines, cars, etc. Rare paper, catalogs, Lionel O, O27 & HO. Marx O & HO. Plasticville and Plasticville parts. Send \$3.00 postage, Judy Hajash, PO Box 5, Augusta, WV 26704-0005. 304-359-2194.

O Gauge Wanted

ALL TRAIN COLLECTORS- We need more trains to supply our large customer base. Modern era specialists-Lionel, MTH, K-Line, Williams, Weaver, 3rd Rail, etc. We buy collections, store inventories, and parts of all sizes and eras. Send us your list or call us today. We travel extensively all over the US and Canada. Trainz, 2740 Faith Industrial Dr., Suite 200, Buford, GA 30518. 866-285-5840, Scott@trainz.com Fax: 770-271-1295.

HONEST, VERY RELIABLE, established buyer of Lionel, MPC, American Flyer, Ives, Marx and others. I will pay cash for large or small collections or dealer inventories. Long time advertiser in this magazine. I want to spend \$200,000 this year. I will travel if merited. Please call or send a list (with your price if possible). Charles Siegel, 387 Imperial Blvd., Ste. 2, Cape Canaveral, FL 32920. 321-799-4005. Fax 321-799-4044.

WE BUY ALL COLLECTIONS BIG & SMALL Lionel, American Flyer, K-Line, Marx, Weaver, Williams, Marklin, Hornby & more. Ready to travel, 30 years experience, confidential. Send us your lists today, 306 Sonoma Drive, Suite 773, Allen, TX 75013. www.txtrains.com, texastrains@yahoo.com, Phone: 972-824-7123

Standard Gauge For Sale

USA TRACK LLC. Traditional tubular tinplate Standard Gauge (2-1/8" gauge) toy train track made entirely in the USA. Fully compatible with vintage Standard Gauge track, reproduction Standard Gauge switches and Ross Custom Switches. Contact StandardGaugeTrack@gmail.com or visit www.StandardGaugeTrack.com

Miscellaneous For Sale

LEVENTON HOBBY SUPPLY: We offer American Flyer trains and parts for all gauges. Also, some erector parts available. For a list, call or send a SASE to PO Box 1525, Chehalis, WA 98532. 360-748-6236

Miscellaneous Wanted

ALL ELECTRIC SLOT CARS WANTED. Any kind, any condition. Top dollar paid. PAUL at 248-760-6960. E-mail: slotcarguy@slotcarguy.com

MODEL AUTOMOBILE AND TRUCK KITS. Unbuilt or built. One piece to large collection. Good prices paid. Fred Sterns, 48 Standish, Buffalo, NY 14216, phone 716-838-6797, fax 716-836-6057, email: fsterns@aol.com

CLOSING DATES:

July 2023 closes April 19, September closes June 14,

November closes August 16

Say you saw their ad in **Classic Toy trains** magazine!



Read Classic Toy Trains on your favorite device!

Go Digital!

Visit Trains.com/CTT

- Live links
- Zoom in & magnify
- Bookmark pages

IOWA • Dubuque NEW YORK • Staten Island LEADING MTH, K-Line, Williams, Lionel, Gargraves, New & Used, Authorized MTH & Lionel Service Center, Mon - Sat 10-5; Sun 11-4 skippertim99@gmail.com MODEL RETAILERS Dealer Directory spaces are sold on a year's CATHY'S TREASURES Electric RR Dealer/Upgrades 563-590-5318 basis at \$213 per year, six issues, (payable in advance), or at \$40 per issue (billed to established accounts for one year minimum). KANSAS • Overland Park (KC Area) Ads will be set in standard format typography O.S. HO. N. Z & G Scale Lionel, MTH, A/F, Marklin, LGB & more! New, Used & Vintage. Extensive scenery line. Repair, custom work & layouts. www.fredstrainshop.com All insertions must be consecutive and may be invoiced if you have credit established with us. No mention of mail order business permitted. Closing dates listed in the Classifieds section. FRED'S TRAIN SHOP 8909 Santa Fe Dr. 913-383-3500 Call 888-558-1544, ext. 551. MARYLAND • Hagerstown CALIFORNIA • Burbank CALIFORNIA • Burbank All scales G through N. collectibles old & new. Authorized LGB, Lionel, MTH & Märklin dealer. One of the most complete train stores in Visit our website at www.trainshack.com THE TRAIN SHACK 1030 N. Hollywood Way 800-572-9929 CALIFORMIA • Concord VIAN TLAND • Hagerstown One of the largest operating train layouts and nuseum. MTH, Lionel, Z, N, HO, O, G, scenery magazines, videos. Thomas, Brio, Rokenbok System, Lionel/AF logo stools. Call for hours. www.the-train-room.com THE TRAIN ROOM 360 S. Burhans Blvd. 301-745-6681 MARYLAND • Leonardtown 50+ years of trains experience. Largest contemporary tinplate dealer in the U.S. Complete lines of Lionel and MTH trains Wed-Fri 10-5, Sat 9-3, Sun-Tues closed. Side TrackHobbies.com CALIFORNIA • Concord CALIFORNIA • Concord Largest selection in the East Bay. 93 foot operating HO layout. Buy - sell - trade - consign - repairs - detail parts in all scales. Lionel. Discount prices & triendly service. Website: www.just-trains.com JUST TRAINS 5650 Imhoff Dr. 925-685-6566 SIDE TRACK HOBBIES 40845 Merchants Ln 301-475-5381 CALIFORNIA • Pasadena Model rail specialists since 1951. LGB. Lional, O. S. On3. HO, HOn3, N. Z. Complete tock of brass imports, new & used. Books, tools, structures, detail parts. Open 7 days, ww.thewhistlestop.com **MASSACHUSETTS** • Lexington Parts and service, factory experienced. Parts list available, \$4.00. Tue - Fri 9-5. "The Coupler", repair hints, back issues. Email: dave@drtinkertrains.com http://www.drtinkertrains.com THE ORIGINAL WHISTLE STOP INC. 2490 E. Colorado Blvd. 626-796-7791 DR. TINKER'S ANTIQUE TOY TRAINS 1 Belfry Terrace 781-862-5798 CALIFORNIA • Yuba City A full service model train Storel Large inventory, HO, N, O & OZT Tinplate Books, videos, collectors & giff items. Repair service. We buy old foy trains. www.westerndepot.com MICHIGAN • Traverse Citv Let your imagination run wild! Z to G, Lionel, scenery, tools, structures, scratchbuilding supplies, special orders, ships, armor, cars, more... THE WESTERN DEPOT 1650 Sierra Ave. #203 530-673-6776 TRAINS & THINGS HOBBIES 210 East Front St. 231-947-1353 DELAWARE • Ocean View No sales tax at the Delaware seashore. Lionel new & used...also Attas. Bachmann, MTH. We buy used trains. Auth. Lionel repairs. Large inventory of used Ho trains. Open Tues-Sat 10-4:30, Closed Sun & Mon MISSOURI • St. Louis Largest selection of prewar & postwar in Midwest. Lionel, Am Flyer, Marx, Athearn, Proto, Atlas, etc. Highest price for large collections. www.TrainTownstl.net SEASIDE HOBBIES 302-539-1601 **TRAIN TOWN** 9836 Manchester Road 314-716-2755 15 Daisey Ave. FLORIDA • Cape Canaveral NEVADA • Las Vegas Lionel, American Flyer, MTH on the internet www.traincity.com www.choochooauctions.com The area's most complete Lionel MPC, LTI selection. Buy, sell & trade. Postwar new & used. Accessories, parts and supplies. TRAIN CITY, INC. - CHARLES SIEGEL 387 Imperial Blvd., Ste. 2 321-799-4005 THE TRAIN ENGINEER 2550 Chandler #53 702-597-1754 FLORIDA • Miami . 02 00 NEVADA • Las Vegas LORIDA • Miami Largest train store in the South. MTH, Lionel, LGB, HO & N. Five operating layouts. Open Mon - Sat 10am-5pm Sun (Nov-Jan) 10-1. Email us at rttrains@aol.com Big selection of HO, N and Lionel O Gauge ains. Only 7 miles west of the Las Vegas strip. www.westsidetrainslv.com WESTSIDE TRAINS 2960 S. Durango #117 702-254-9475 READY TO ROLL 831 NW 143rd Street 305-688-8868 FLORIDA • Tampa Bay - Pinellas Park 2600 sg. ft. Showroom. Lionel & MTH Dealer NEW, USED, BUY/SELL * All Gauges Z thru G Over 6,000 Parts. Repair Services. Trains, track, Sets, Scenic Supplies. Mon 1-5, Tue-Sat 10-6 www.zitniktrains.com NEW JERSEY • Mountain Lakes Direct dealer for LIONEL and MTH. The largest train store in northern NJ since 1974! 4 Showrooms plus Operating Layout. WE BUY OLD TRAINS ~ Lionel Service Station #556. www.TRAIN-STATION.COM w ZITNIK TRAINS 5193 73rd Ave. N. 727-201-9668 THE TRAIN STATION 12 Romaine Rd. 973-263-1979 NEW JERSEY • Trenton/Ewing Lionel Value-Added Dealer. Authorized Service Station. Lionel, MTH, Williams, Weaver, K-Line, GarGraves. New & Used O & 027. Glen Roc Shopping Center. GEORGIA • Atlanta (Lilburn) Lionel Train Top 10 Dealer MTH Train Mega Dealer 400 SF Layout – HUGE Selection www.legacystation.com LEGACY STATION TRAINS 4153 Lawrenceville Hwy., #12 770-339-7780 **TRAINS & THINGS** 246 Scotch Rd. 609-883-8790 INDIANA • Atlanta Model train museum and hobby shop MTH • Atlas • Lionel • scenery supplies Layout construction help / workshop Club sized 3-rail display layout mmuffinstrains.com NEW YORK • Ardsley Lionel, MTH & Atlas Discount Pricing www.tomstrainsny.com Call for hours. TOM'S TRAINS AT ARDSLEY 686 Saw Mill River Road 914-329-0354 MR MUFFIN'S TRAINS 177 West Main 765-292-2022 INDIANA • Michigan City Home of Love Toy Trains DVDs - specializing in scale O gauge model railroading. Two large operating layouts. We buy/sell Lionel. Certified Lionel repair & service center. Web: tmbv.com Sat 10-4 CST. Other days, call for an appt. I LOVE TOY TRAINS - THE STORE 4212 West 1000 North 219-879-2822 NEW YORK • North Rose Lionel MTH Sales and Lionel Service Station #144 Monday - Friday 9-5, Saturday 10-4 (Saturday hours October - April only) www.gardnerthetraindoctor.com GARDNER, "THE TRAIN DOCTOR" 8967 Ridge Rd., 1 mi E of 14 315-483-6577

SOUTH CAROLINA • West Columbia We are your source for O gauge trains & accessories. We carry MTH, Lionel & Gargraves. www.e-zcatch.com e-zcatch@verizon.net All scales, all major brands of model railroad equipment. We buy & sell used Lionel trains. Open daily 10-6. Closed Sun. E-Z CATCH HOBBY SHOP 5 Tysen St. 718-727-7373 NEW BROOKLAND RR & HOBBY SHOP 405 State St. 803-791-3958 NORTH CAROLINA • Winston (Salem) TENNESSEE • Murfreesboro K-Line Superstore, MTH, Lionel, Large selection of older MTH. First in O gauge. In-store layout! Located off I-40. Tues-Sat 30am-5pm. E-mail: JKonc52032@aol.cor www.trainloft.com Celebrating 20 years! Authorized Lionel Dealer. Pre-War, Post-War & Modern. Hundreds of rolling stock cars. Large inventory of engines and accessories including O, HO, & N Scale. Monday - Saturday 9-5 THE TRAIN LOFT 4007B Country Club Rd. 336-760-9817 THOR'S 416-F Medical Center Pkwy. 615-895-6918 TEXAS • Dallas Official Lionel Layout Builder Since 2001 Traingineer shol/showroom includes; Custom Layouts, Modulars, Model Stations, Bridge Kits...come see...there's always something new!! www.TWTrainWorxStore.com OHIO • Oberlin (W. Cleveland) MTH Service Center, Authorized dealer for MTH, Lionel, Atlas, Woodland Scenics. Closed Sun & Mon 30 miles west of Cleveland - off State Rte, 20 www.stockyardexpresslic.com STOCKYARD EXPRESS 49293 Plate Rd. 440-774-2131 TW TRAINWORX 2808 McGowan St. 877-881-4997 VIRGINIA • Ashland (Richmond) OPEN 7 DAYS: Mon-Sat 10-6; Sun 11-4 Personal service/repairs/layout ideas. We ship Gauge G, O, HO, N. Thomas Wooden, & more I-95, EXIT 92, ONLY 1.2 Miles West to tracks. www.trainandtoystore.com OREGON • Portland Full service train shop Lionel, 3-Rail, American Flver T-F 10-6, Sat 10-5, Sun 12-4, Closed Monday www.hobbysmith.com 1-877-284-1912 THE HOBBY SMITH 1809 NE Cesar Chavez Blvd. 503-284-1912 TINY TIM'S TOYS & TRAINS 104 S. Railroad Ave. 804-368-0063 VIRGINIA • Manassas Northern Virginia's largest & most complete train store for new & gently used Lionel, MTH & Bachmann. We carry Standard, O, O-27, S, HO & N. Expert repairs. dandhtrains@comcast.net OREGON • Portland UNEGUN • Portland Your complete model railroad store. Gauges 2 through G. Lionel, MTH, Atlas, K-Line Mon-Sat 10am-4pm, Closed Sunday www.wsor.com WHISTLE STOP TRAINS 11724 SE Division St. 503-761-1822 TOY TRAINS & COLLECTIBLES 7216 New Market Court 571-379-5497 PENNSYLVANIA • Blue Ridge Summit VIRGINIA/MARYLAND • Manassas, VA The Exclusive model railroad store. From N to G, we stock it all. OPEN 7 days a week. Only minutes from Frederick, MD. www.mainlinehobby.com Full service storefront & online store. All makes & scales. New/used trains sales, service, repair & upgrades. All scales & Digitrax dealer. Online Sales Visit www.traindepot.biz MAINLINE HOBBY SUPPLY 15066 Buchanan Trail E. 717-794-2860
 TRAIN DEPOT

 7249 Gabe Ct.
 703-953-3767
 PENNSYLVANIA • Broomall WASHINGTON • Burien (Seattle) Lionel, American Flyer, LGB, Atlas & MTH HO, N, ON30, Standard, O & S gauges bought, sold & traded. Auth. service station. Close to SEA-TAC airport - short drive from downtown Seattle. New & vintage electric trains in all scales. Tues - Sat 11-6 www.electrictrainshop.com www.nstrains.com NICHOLAS SMITH TRAINS 2343 West Chester Pike 610-353-8585 THE ELECTRIC TRAIN SHOP 625 SW 152nd St. 206-244-7077 PENNSYLVANIA • Greensburg WASHINGTON • Kirkland Lionel, American Flyer, LGB, HO, N. Buy, sell, and repair. Supplying all your railroading needs. Open Mon.-Sat. www.eastsidetrains.com Authorized Dealer of Lionel, Atlas-O, MTH. N to G, Track, Remotes, Buildings, Accessories, Buy, Sell, Trade, Repair, Mon-Sat: Noon-6pm 5,500+ SqFt. Exclusively Trains! 20,000+ items BRADY'S TRAIN OUTLET 1046 S. Main Street 724-838-8448 EASTSIDE TRAINS, INC. 217 Central Way 425-828-4098 PENNSYLVANIA • Hanover Lionel, American Flyer & MTH. New Lionel & MTH at discount prices. Standard O & S gauges bought, sold & repaired, Authorized service station. 20 min. from York PA. Tue-Sat 12-6 WEST VIRGINIA • Wheeling Largest Selection of Trains in the Valley Buy - Sell - Trade - New & Used Trains MTH-Weaver-Williams-Lionel-Atlas-Dept 56 M, F 12-7, Tu,W, Th 12-6, Sat 10-3 www.patstrains.com TOY TRAINS UNLIMITED 38 York St. 717-63 PATRICK'S TRAINS 142 29th Street 304-232-0714 717-637-4717 CANADA-BC • Savona Model trains in G, O, S, HO, N, Z. Old toy trains, railway antiques, art, books, DVDs, souvenirs and Thomas too. Canadian road names a specialty. 20 min. west of Kamloops. www.kellyskaboose.ca PENNSYLVANIA • Hatboro Lionel, American Flyer, LGB, MTH, Marklin, Bachmann, Williams, HO, N & Z. We buy, sell & repair. Mon-Fri 10-6; Sat & Sun 10-4 www.JoesTrainStation.com JOE'S TRAIN STATION 283 E. County Line Rd. 215-322-5182 KELLY'S KABOOSE, THE RAILWAY STORE 6648 Savona Access Rd. 250-377-8510 PENNSYLVANIA • New Castle CANADA-ON • Toronto (Markham) ENNOYLVANIA • New Castle Buy'sell'Irade, repair all types of trains. Giant Lionel village display during the holiday season, November - January Call for hours. Email: trainplum@yahoo.com www.undergroundrrshop.com Model Railroad Specialists since 1962 Lionel Authorized Distributor & Repair Center All Scales - Special Orders Closed Mondays www.georgestrains.com THE UNDERGROUND RR SHOPPE 1906 Wilmington Rd. 724-652-4912 GEORGE'S TRAINS LTD. 550 Alden Rd., Unit 101 905-470-6200 PENNSYLVANIA • Strasburg Run your Retail Directory From trains to diecast to scenery, everything for the layout builder. Open 7 days a week. Buy, sell, trade used trains. Located adjacent to Choo Choo Barn. www.etrainshop.com ad in the next issue of Classic Toy Trains! STRASBURG TRAIN SHOP 226 Gap Road 717-687-0464 Call 888-558-1544, PENNSYLVANIA • Zelienople Lionel, MTH, Atlas O, Ross Custom Switches GarGraves, Woodland Scenics Please call or visit our website for hours. www.cttrains.com ext. 551 for more information. CT MCCORMICK HARDWARE 147 S. Main St. 724-452-6130

For more, follow Classic Toy Trains on Facebook! Go to Facebook.com/ClassicToyTrains today!

IN THIS ISSUE

WE BELIEVE THAT OUR READERS ARE AS IMPORTANT AS OUR ADVERTISERS. If you do not receive your merchandise or a reply from an advertiser within a reasonable period, please contact us. Provide details about what you ordered and the amount you paid. If no action is obtained after we forward your complaint to the advertiser, we will not accept further advertising from them. *Classic Toy Trains* magazine, 21027 Crossroads Circle, Waukesha, WI 53186-4055 The Advertiser Index is provided as a service to *Classic Toy Trains* magazine readers. The magazine is not responsible for

omissions or for typographical errors in names or page numbers.

2023 Pocket Price Guides 59	Menard, Inc2, 49
American Models 24	Mianne Benchworks 25
Arkansas Traveler Hobbies54	Midwest Train Show25
Barts Pneumatics Corp	Millhouse River Studio54
Berkshire Trains54	National Train Show24
Bodnar's Auction Sales	Nicholas Smith Trains
BPH Enterprises54	Port Lines Hobby Supply 54
Brasseur Electric Trains Inc	Raildesign54
Brennan's Model Railroading 54	Rich Roman25
Charles Ro Supply Co 16	Ross Custom Switches
Charles Siegel's Train City5, 54	Roundhouse South17
East Coast Enterprises25	S & W Parts Supply8
Eastside Trains25	
Entertrainment, Inc	Showcase Express
Gargraves Trackage Corp5	T & K Hobby Shop 54
Glenn Snyder Display Systems	Train & Toy Collection Buyer
Great Train Expo	Train Collector's Association
Greenberg Shows25	Trains & More54
Grzyboski's Trains7	TrainWorld 5
Henning's Trains54	Traincity.com5, 54
L & L Model Train Co54	Trains.com53
Lionel Collectors Club of America9	Trainz.com25
Lionel Operating Train Society Inc 21	Western Depot, The
Mario's Trains25	WIRE-Plex54

MORE toy trains! Trains.com/ctt



READY TO BLAST OFF 360-degree coverage of Lionel's new Union Pacific Rocket Booster Train. Read about every detail of one of the manufacturer's biggest sets ever, and see video of it running!



CONRAIL'S O GAUGE DEBUT It's not often that a toy train manufacturer gets a whole new railroad to paint models for. But that's exactly what happened in the late 1970s with the formation of Conrail. Learn when big blue made its original appeance in the Lionel catalog and with what model.



SIMPLE CAR, BUT SCARCE The Lionel X6454 Baby Ruth boxcar is a sweet piece of rolling stock that was cataloged for only one year. Get a taste of its history.




Inexpensive camping

Plus an easy source of track insulation, and time-tested advice

HERE ARE SOME PHOTOS

of two campsites that I've set up on different layouts. The little trailers are cast resin decorations I picked up at a local dollar store for a buck each. They looked to be $\frac{3}{16}$ " - to $\frac{1}{4}$ " scale and fit in just right with my O-27 tinplate scenery.

I added figures, a sycamore tree seed pod painted red to simulate a fire, a few bushes and trees, and that was it. Note that the prickly seed pod was cut in half to provide a flat mounting surface. – *Harry Noble, Xenia, Ohio*



GOOD INSULATION

I have discovered that rolled emery cloth makes an excellent insulator for repairing or modifying traditional O gauge track sections. It is tough without being too thick, and its abrasive side helps to keep it from sliding around. – *Robert Nordberg, Canton, N.Y.*

Insulated rails can be used to activate some operating accessories. - H.M.

WANT TO SHARE? Write to "Tips" at Classic Toy Trains, P.O. Box 1612, Waukesha, WI 53187-1612, or email us at tips@classictoytrains.com and put the word "tips" in the subject line. We'll pay you \$25 for any tip we publish unless it was contained in a previously purchased article.

5 TIME-TESTED TIPS

Try making your own trees and ground cover – it's easy and saves money.

2 Use HO structures in some spots on your layout to create forced perspective.

3 Experiment with scratchbuilding – start with a model of your home.

4 Buy inexpensive brands of latex house paint for a scenery base.

5 Dye sawdust and sponges for inexpensive scenery materials. – CTT Staff



What's it worth?

AN FLYER LINES

The 2023 pocket price guides are here to help!

As go-to sources for accurate and current market value information, the Lionel[®] and American Flyer pocket price guides provide updated pricing in a comprehensive, easy-to-read format for O and S gauge train listings. Use these functional, easy-to-read essential pocket-sized price guides anywhere you need them.

Don't miss out on these top-selling reference guides!



Order your copies today at KalmbachHobbyStore.com/2023PPG AMERICAN FLYER POCKET PRICE GUIDE 1946-2023

2023 EDITION

Greenberg's



 $\label{eq:salestax} Sales \, tax \, and \, retail \, delivery \, fee \, where \, applicable.$


WORLD'S LARGEST MODEL TRAIN DISPLAY 25,000 Sq. Ft.



AMERICA'S MOST AMAZING FAMILY ATTRACTION!

- "Certificate of Excellence"- Trip Advisor
- "Travel Gem" AAA

- "Standout in Ohio Tourism" Ohio Traveler
- "Best Family Fun Day"- Best of Ohio



- Train Journey
- Imagination Junction
- American Railroad Museum
- Expo Center/Marble Museum
- A-Maze-N Funhouse
- Coney Island Replica
- Hobby/Toy Shop
- Gift Shop





7379 Squire Court Cincinnati, OH 45069 (513) 898–8000

